






## WELCOME TO A LIFETIME OF FORWARD THINKING



VX BPS 18774

1957 – The PA Cresta introduced Americana styling to the UK.





1984 – The MkII Astra introduced class-leading aerodynamic styling that still looks good today. The Formula Vauxhall Lotus ran a modified version of the Astra GTE's 2.0i 16v engine.





1903 – Forward thinking has been in our nature from the very start. The 6HP, our first ever car, had two forward gears. And no reverse.

/X BPS 18773

1937 – The Vauxhall '10' H-type, the first British car to have integral construction.



1971 – The formation of Dealer Team Vauxhall (DTV). The track car was the precursor to our enormous success in touring car racing.



VX BPS 18772

1922 - The Silver Arrow OE 30-98 was capable of speeds

Sir Leonard Ropner to race at Brooklands.

of over 100mph, this model was built for shipping magnate



2012 – The 'RAK e'. A radical looking electric concept car for the future. Our forward thinking continues.

1999 – The Zafira introduced the revolutionary Flex7® seating system inventing the seven-seat compact MPV.



2012 – Ampera. The first ever Extended-Range Electric Vehicle (E-REV) that redefined electric vehicle innovation leading to it being voted European Car Of The Year 2012.





1990 – The Calibra was the world's most aerodynamic production car.

e,



1989 – The Lotus Carlton was the world's fastest production four-door saloon.





2015 – Introduction of Vauxhall OnStar. Your personal onboard assistant.

Scan this QR code with your smartphone for more information on the last 110 years of Vauxhall innovation. Don't forget to download a QR reader from your app store first.



The world was a very different place in 1903 when Vauxhall made its first car. We steered with tillers, not wheels. Six horsepower was considered pretty nippy. And King Edward's face was still on the stamps. But for us, one important thing hasn't changed: we started out with a philosophy of Forward Thinking and, over 110 years later, it still motivates everything we do. Who knows what innovations the next 110 years will bring?



### **BEAUTIFUL TECHNOLOGY**

This brochure covers Insignia Design, Limited Edition, SRi, SRi VX-Line, SE, Tech Line and Elite models only. Some of the models shown include options and accessories available at extra cost. And not all of the features described are available on every model. We may also offer alternative Insignia models such as Special Editions. So for all current model or equipment details visit the Vauxhall website: www.vauxhall.co.uk Familiar yet unmistakably unique, the Insignia range benefits from all new driver-focussed technology. Available in two distinct styles, there's an Insignia model to suit all drivers and budgets. And with innovative technologies featuring both inside and under the bonnet, each Insignia displays all the qualities and refinements you come to expect from Vauxhall.



### Contents

| The Insignia          |  |
|-----------------------|--|
| Interiors             |  |
| Driving dynamics      |  |
| Innovative technology |  |
| Connectivity          |  |

| 6  | Safety                    | 18 |
|----|---------------------------|----|
| 8  | Engines and transmissions | 24 |
| 12 | Chassis                   | 26 |
| 14 | Infotainment              | 28 |
| 16 | Vauxhall OnStar           | 32 |

| My Vauxhall             | 34 |
|-------------------------|----|
| Comfort and convenience | 36 |
| Insignia range          | 38 |
| Wheels and tyres        | 52 |
| VXR styling             | 54 |

| Accessories             | 56 |
|-------------------------|----|
| Insignia VXR SuperSport | 58 |
| Colours                 | 60 |
| Trims                   | 64 |
| Specification           | 66 |





#### WHERE EXPECTATION MEETS REALITY

Insignia. With its dynamic design and innovative technology throughout, Insignia makes no promises. It delivers them. And in style too. Its sleek sculptured lines achieve a world best-in-class drag co-efficient of just Cd0.25\*. Our powerful tax-efficient engines – including a choice of diesel engines – deliver  $CO_2$  emissions from as low as 99g/km. Match all this with driver-focussed technology and it's easy to see why Insignia is exceptional to drive out on the road.

Inside Insignia is just as impressive. The responsive interface system transforms the way you and the car interact. The voice controlled infotainment systems make the interior a modern and interactive environment.

Blending power with premium styling both inside and out, gives the Insignia genuine road presence. Guaranteed.

\*ecoFLEX hatchback models.



### EXCELLENCE. THE NEW STANDARD

Quality time begins every time you shut the door.

The Insignia's interior comfortably exceeds all expectations. The facia trims and seats are carefully tailored and textured in a rich variety of handpicked materials. When it comes to comfort, multi-adjustable ergonomic front seat options provide unparalleled levels of support, while electronic climate control lets you create the perfect climate. The driver-focussed environment is also enhanced by a sweeping instrument panel that flows seamlessly into the door panels, which features an intuitive digital information display.





### TECHNOLOGY IN A FINER FORM

**Connecting you to the world, our sophisticated infotainment systems bring your digital life into your car.** Every Insignia model benefits from Bluetooth® technology (including voice activation), USB connectivity and digital radio. Also new and positioned within the driver's immediate line of vision, the optional digital instrument cluster gives drivers immediate access to all the information they require, simply by glancing at the display.

Upgrade to the optional Navi 900 IntelliLink with built-in satellite navigation and you can connect with your car in a whole new way. You can use IntelliLink to select your favourite music and make calls at the touch of the screen and even personalise the home screen – putting you fully in control of your driving and entertainment environment.









#### ENGINEERED TO MOVE MILES

Supreme efficiency. Maximum performance. Appealing to the heart as well as the head, the new Insignia engines provide a dynamic driving experience without sacrificing fuel economy and tax-efficiency thanks to its ecoFLEX and BlueInjection\* technology. The new 1.6CDTi (136PS) ecoFLEX turbo diesel engine achieves  $CO_2$  emissions of just 99g/km (hatchback) whilst the more powerful 2.0CDTi (170PS) turbo diesel engines meet Euro 6 standards through the use of BlueInjection technology\*.

Optional FlexRide, the fully adaptable chassis control system, adapts to the driving situation and allows you to choose from three distinct driving modes. Sport, for a hands-on agile feel: Tour for a softer, more cosseted ride for longer journeys and Normal, which delivers a naturally well-balanced ride.

For business users, Insignia combines highly competitive Whole Life Costs – comprising excellent mpg figures, lower  $CO_2$  emissions, keen P11D values and low Benefit-in-Kind tax rates – with an impressive range of just over 1100 miles.

Company car drivers can experience Insignia for themselves via our 3 Day Test Drive programme. Please see back cover for more details.



www.vauxhall3dtd.co.uk

\*For more information on BlueInjection technology please visit www.vauxhall.co.uk/blueinjection





#### NOTHING LEFT TO CHANCE

**The smarter your senses, the smoother your trip.** The Insignia puts the next generation of driver aids and safety systems at your fingertips. Intelligent driver assistance features combined with a dynamic chassis rapidly adapt and respond to assist you in any driving situation. Proactive radar-based safety systems and the innovative front camera system combined with an advanced park assist system alert you to previously hidden or unexpected dangers. Your confidence and awareness will also be boosted by the power and efficiency of the new 1.6CDTi (136PS) and 2.0CDTi (170PS) ecoFLEX diesel engines with CO<sub>2</sub> emissions from as low as 99g/km.



### **CONNECTED BY INTELLIGENCE**

Advanced multimedia technologies break down the barriers between car, driver and the digital world. Standard across the Insignia range, improved infotainment systems include a 4.2-inch central colour display, digital radio, Bluetooth<sup>®</sup> and USB connectivity.

Upgrade to our Touch R700 IntelliLink infotainment system and you can keep in touch and entertained. Designed to connect seamlessly\* with a Smartphone or tablet, Android® or iOS®. Just plug in and go. Both the Android® and iOS® systems let you project selected smartphone functions to the large 8-inch colour touchscreen display – a great benefit for safely making calls and viewing information while you drive.

The optional Navi 900 IntelliLink unit can also connect to and access content from your smartphone or tablet computer – all displayed on its 8-inch colour touchscreen display. In addition the unit can be operated via the steering wheel controls or by voice recognition. There's also a new SMS read-out function, and as you'd expect from such an advanced system, you can also personalise your display screen with FM or digital radio stations.

Navi 900 IntelliLink unit features also include a highly advanced satellite navigation system. Complete with 3D map visualisation and one-shot voice commands for navigation, phone calls and audio track choice. Turn to pages 28-29 for more information.

\*Compatibility and certain functionalities may differ depending on the type of device and version of operating system.

16 | Intelligent connectivity



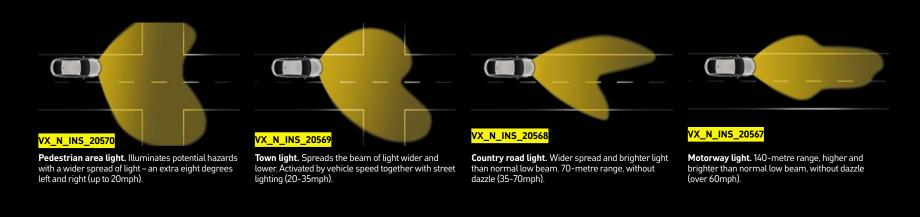


### HEADLIGHTS WITH FORESIGHT



VX\_N\_INS\_22470

The Insignia can be equipped with the very latest bi-xenon Adaptive Forward Lighting Plus (AFL+) headlight system as an option. This uses a front-mounted camera, rain sensor and steering angle input to improve visibility and safety by automatically adjusting the strength of your headlights to suit different speeds, manoeuvres, weather conditions and traffic situations.





#### VX\_N\_INS\_20566

**Adverse weather light.** Wiper or rain sensor activated for better vision in bad weather conditions (up to 45mph).

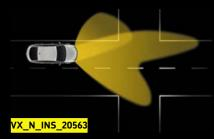


#### VX\_N\_INS\_20565

High beam assist. Automatically switches from high to low beam as it detects vehicles ahead or oncoming. In addition, high beam boosts the range and brightness of your headlights by up to 15% (over 25mph).



**Dynamic curve light.** Activated by steering angle and speed, the headlights swivel up to 15 degrees into the bend (any speed).

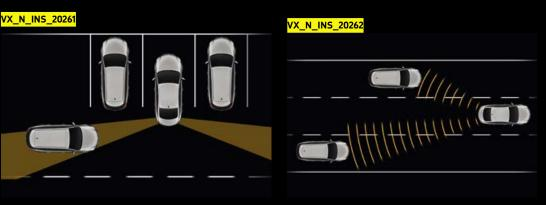


**Static cornering light.** Spreads light 90 degrees to the left or right to help you see better around corners (up to 25mph, also when reversing).

#### INTELLIGENCE ON BOARD

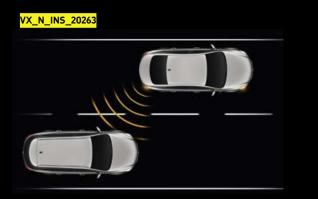
**Technology that looks out for you.** Modern driving conditions place unique demands on the driver. With this in mind, Insignia offers a comprehensive array of assistive technology options – designed to keep you fully in control, whatever the situation. Adaptive cruise control with speed limiter function helps maintain a set distance to the car ahead. In addition to the highly praised front camera system, Insignia features three additional radar-based systems: lane change alert, side blind spot alert and rear cross traffic alert. All three systems are available as part of the optional Park and Go Technology Pack.

VX N INS 20571



Rear cross traffic alert. As you reverse the car in a tricky parking situation this system detects vehicles approaching from the rear and side of your Insignia. The car's speakers then emit an audible warning signal on the relevant side of the car while an icon appears on one side of the centre console display. **Lane change alert.** This feature monitors the lanes either side of your vehicle. If you indicate to change lanes, a symbol flashes in the appropriate door mirror to warn of any fast-approaching vehicles you may not have seen.

Adaptive cruise control\* with forward collision alert and collision imminent braking. Available in conjunction with front camera system, is an advanced, proactive version of conventional cruise control for preventing bumper-to-bumper collisions in moving traffic. Active above walking speeds, it uses a powerful radar sensor to maintain your chosen distance to the vehicle in front by controlling the accelerator and brakes automatically. On automatic models it can even stop and assist you in pulling away in bumper-to-bumper traffic. The system also incorporates forward collision alert with integrated collision imminent braking. If you approach slower-moving vehicles too fast, the system triggers visual and audible warnings and gently applies the brakes – and makes them more sensitive to increase the strength of your braking.



**Side blind spot alert.** This system helps prevent a potential collision with a vehicle in the lane either side of the car by continuously monitoring both blind spots. If a vehicle enters one of those blind spots, a warning light flashes in the relevant door mirror. If you indicate to change lanes, a warning sound alerts you to the potential danger.

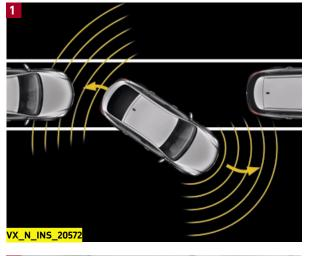


#### Front camera system

1. Traffic sign recognition. This clever feature makes sure you're constantly made aware of speed limits, even temporary ones. It continually monitors road signs, and gives you a warning if you unintentionally stray over the limit. It can even read and display motorway electronic signs related to speed limits like rain or snow warnings.

Lane departure warning. This system uses the front camera system to recognise lane marking lines. If the vehicle leaves its lane without you signalling, an audible warning sound is given. This helps prevent potential accidents and makes you aware of your concentration levels or tiredness.

Following Distance Indication (FDI) and Forward Collision Alert (FCA). FDI constantly shows the distance (in seconds) to the leading vehicle on the instrument panel, helping you to maintain a safe distance. In addition, FCA (active at speeds above 25mph) warns you visually and audibly if you approach a slower-moving vehicle too closely. All of these features are available as part of the front camera system, optional at extra cost on all Insignia models.



#### SAFETY FIRST, SECOND AND THIRD

**Every Insignia model is more than capable of protecting you and your family in the event of an emergency.** A number of carefully positioned airbags instantly react for your protection. While aids like steering wheel mounted controls and optional advanced park assist proactively help prevent accidents to make driving as comfortable, convenient and safe as possible.



1. Advanced park assist. This clever system will not only detect a suitably sized parking space, but with the help of graphics and acoustic signals it will tell you how far backwards and forwards to drive and even show you how far to turn the wheel. Simply work the accelerator, choose first or reverse gear, and steer. The result, perfect parallel parking every time whilst staying in complete control.

2. Rear-view camera. Mounted above the number plate. The optional rearview camera provides a clear view of the area behind the car. A high-res display and scaled grid provide a useful point of reference when reversing to make parking easier. Only available in conjunction with the optional Navi 900 IntelliLink audio system.



**5 stars for safety.** The Insignia was awarded the maximum possible NCAP 5-star safety rating. The award takes into account four crucial aspects of overall safety: adult and child protection features such as full airbag coverage or ISOFIX, pedestrian safety and safety assistive technologies.



### **POWER WITHOUT** COMPROMISE

Purposeful and extremely efficient. Insignia engines provide conclusive proof that you can enjoy a dynamic driving experience without sacrificing fuel efficiency and tax performance. Our new 1.6CDTi (136PS) and 2.0CDTi (170PS) ecoFLEX turbo diesel engines epitomise this belief. With CO<sub>2</sub> emissions from just 99g/km for hatchback models – and a Benefit-in-Kind rate of between 19-23% – these outstanding units deliver rapid acceleration and serious

| FUEL ECONOMY AND EMISSIONS*                                           |                                                                                                                           |                  |             |                                              |           |                  |           |                  |
|-----------------------------------------------------------------------|---------------------------------------------------------------------------------------------------------------------------|------------------|-------------|----------------------------------------------|-----------|------------------|-----------|------------------|
| Engines                                                               | CO <sub>2</sub> emissions (g/km)# Fuel economy<br>CO2 emissions (g/km)# Combined (mpg) <sup>#</sup> Vehicle range (miles) |                  | nge (miles) | Benefit-in-Kind rate<br>(2016/17 tax year)** |           |                  |           |                  |
|                                                                       | Hatchback                                                                                                                 | Sports<br>Tourer | Hatchback   | Sports<br>Tourer                             | Hatchback | Sports<br>Tourer | Hatchback | Sports<br>Tourer |
| Diesel                                                                |                                                                                                                           |                  |             |                                              |           |                  |           |                  |
| 1.6CDTi (136PS) S/S ecoFLEX manual^                                   | 99                                                                                                                        | 104              | 74.3        | 72.4                                         | 1144      | 1114             | 19%       | 20%              |
| 1.6CDTi (136PS) S/S ecoFLEX manual^^                                  | 104                                                                                                                       | 109              | 72.4        | 68.9                                         | 1114      | 1061             | 20%       | 21%              |
| 1.6CDTi (136PS) S/S manual^^^                                         | 109                                                                                                                       | 114              | 68.9        | 65.7                                         | 1061      | 1011             | 21%       | 22%              |
| 1.6CDTi (136PS) automatic <sup>†</sup>                                | 124                                                                                                                       | 129              | 60.1        | 57.6                                         | 925       | 887              | 24%       | 25%              |
| 1.6CDTi (136PS) automatic <sup>++</sup>                               | 129                                                                                                                       | -                | 57.6        | -                                            | 887       | -                | 25%       | -                |
| 2.0CDTi (170PS) S/S manual ecoFLEX BlueInjection^/##                  | 114                                                                                                                       | 119              | 65.7        | 62.8                                         | 1011      | 967              | 22%       | 23%              |
| 2.0CDTi (170PS) S/S manual ecoFLEX BlueInjection^^/##                 | 118                                                                                                                       | -                | 62.8        | -                                            | 967       | -                | 23%       | -                |
| 2.0CDTi (170PS) S/S manual BlueInjection <sup>+</sup> / <sup>##</sup> | 118                                                                                                                       | 124              | 62.8        | 60.1                                         | 967       | 925              | 23%       | 24%              |
| 2.0CDTi (170PS) automatic BlueInjection <sup>+</sup> / <sup>##</sup>  | 143                                                                                                                       | 145              | 52.3        | 51.4                                         | 805       | 791              | 28%       | 29%              |
| 2.0CDTi (170PS) automatic BlueInjection**/##                          | 147                                                                                                                       | 149              | 50.4        | 49.6                                         | 776       | 763              | 29%       | 29%              |
| Petrol                                                                |                                                                                                                           |                  |             |                                              |           |                  |           |                  |
| 1.8i (140PS) manual                                                   | 169                                                                                                                       | -                | 38.7        | -                                            | 595       | -                | 30%       | -                |
| 1.4i Turbo (140PS) S/S manual <sup>†</sup>                            | 124                                                                                                                       | 131              | 53.3        | 50.4                                         | 821       | 776              | 21%       | 23%              |
| 1.4i Turbo (140PS) S/S manual <sup>++</sup>                           | 129                                                                                                                       | 136              | 51.4        | 48.7                                         | 791       | 750              | 22%       | 24%              |
| 2.0i Turbo (250PS) S/S manual                                         | 169                                                                                                                       | 174              | 39.2        | 38.2                                         | 603       | 588              | 30%       | 31%              |

#### S/S = Start/Stop

# = Fuel consumption information is official government environmental data, tested in accordance with the relevant EU directive. Official EU-regulated test data is

provided for comparison purposes and actual performance will depend on driving style, road conditions and other non-technical factors.

\*Correct at time of publication.

\*\*Taxation information for guidance only. Please take professional advice on your own tax position.

- Body style and engine combination not available

^ = Figures apply to Design, SE, Tech Line and SRi models fitted with 17-inch wheels.

^^= Figures apply to all models (excluding SRi) fitted with 18-, 19- and 20-inch wheels.

^^^ = Figures apply to SRi models fitted with 17-, 18-, 19- and 20-inch wheels.

t = Figures apply to Design, SE, Tech Line and Elite models fitted with 17-inch wheels.

tt= Figures apply to SRi models with 17-inch wheels, and all models with 18-, 19- and 20-inch wheels.

## = Please note: Vehicles with BlueInjection technology will need regular AdBlue® top-ups also between servicing requirements. An indicator integrated into

the on-board computer will warn you when you need to top up. More information under www.vauxhall.co.uk/blueinjection. In accordance with regulations R (EC) No. 715/2007 and R (EC) No. 692/2008 (in the versions respectively applicable).

24 | Engines and transmissions





amounts of torque. yet boast a combined fuel consumption figure of over 74mpg for the 136PS hatchback model. From a business perspective, Insignia engines combine highly competitive Whole Life Costs – comprising excellent mpg figures, lower  $CO_2$  emissions, keen P11D values and low Benefit-in-Kind tax rates – with an impressive mileage range of just over 1100 miles. All models combine flexible performance with outstanding economy and plenty of power in

reserve; many models feature our proven Start/Stop system which can help save fuel when you're stuck in traffic. Efficient six-speed transmissions are standard across the range with a choice of manual and automatic units available.





FlexRide Continuous Damping Control. Sport or Tour? The touch of a button changes the whole driving dynamics to taut sporting excitement or relaxed long distance cruising. Using continuous damping control technology, FlexRide automatically adjusts the damper settings in real time.

Select Sport mode and the system instantly sharpens the steering response, throttle input and automatic transmission (when fitted) and stiffens the dampers to ensure optimum road contact. In 'Tour' mode, it adjusts the damper settings, enhancing the overall ride comfort for smoother, straight-line driving. FlexRide system is standard on all SRIVX-Line 2.0i Turbo models and optional at extra cost on certain other models.

#### FEEL THE DIFFERENCE

Every Insignia's chassis epitomises the stable and spirited feel that characterises the car as a whole – smooth, precise and above all responsive. But what feels good today may be different tomorrow. With optional FlexRide adaptive stability technology you can adjust ride settings from one journey to the next to suit your individual driving style.

\*Depending on engine variant.



### CONNECT TO WHAT COUNTS

The Insignia range benefits from our most advanced infotainment options ever. Bluetooth® connectivity, USB port and digital radio are just a few of the features that come as standard on all Insignia models. Ultra modern optional IntelliLink technology gives you fast, effortless and hands-free access to digital entertainment on an 8-inch colour touchscreen.

Select the optional Touch R700 IntelliLink unit and you can connect to and access content from your smartphone or tablet computer – all displayed on the 8-inch touchscreen colour display. Apple iPhone users can project functions using Apple CarPlay. The unit can also be operated via the steering wheel controls or by voice recognition. And as you'd expect from such an advanced system, you can also personalise your display screen with FM or digital radio stations.

By upgrading to the Navi 900 IntelliLink\* (illustrated right) you get all the great features of the Touch R700 IntelliLink and some. The unit allows you to playback video and audio files via Bluetooth® from your preferred choice of digital media, make and receive calls hands-free and add selected radio stations to the home screen. There's also a new SMS read-out function. The Navi 900 IntelliLink, complete with satellite navigation that understands one-shot voice commands for a truly interactive experience.

\*Standard on Tech Line models. \*\*Dependent on smartphone functionality. Text messages will only appear when the car is stationary.

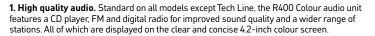
28 | Infotainment











**2. Apple CarPlay.** For iPhone users, the Apple iOS system lets you project selected functions to the large colour touchscreen display.



3. Voice recognition. With the Touch R700 and Navi 900 IntelliLink systems you can access all the information you need through touchscreen technology or voice activation. The Navi 900 IntelliLink also understands one-shot voice commands for destination input. You can choose your music, make calls from your address book and stream audio via Bluetooth®-enabled devices – so you can keep your eyes on the road at all times. When you're not on the move, video playback allows you to watch your favourite videos on the 8-inch colour screen.

**4. SMS read-out.** With this new function you can listen to incoming texts and call back or send back a pre-defined answer at the touch of a button.\*\*



Digital information at your fingertips. The availability of enhanced communications options available on Insignia provide a seamless link to your business and leisure worlds, creating a truly interactive travelling environment.

## THE FOCUS OF ATTENTION

Bespoke instrumentation. Select either the optional Touch R700 or Navi 900 IntelliLink system and you can personalise both the intuitive digital instrument display and the IntelliLink screen. Designed to work seamlessly with next-generation in-car hardware, personalisation is as easy as picking a new desktop wallpaper. The systems are compatible with CDs, plus all the widely used portable digital devices via USB, aux-in or Bluetooth<sup>®</sup>. iOS, Windows Mobile or Android, smartphone or tablet. If it connects in your home, the chances are it'll connect in your car.\*

\*The majority of phones. MP3 players and tablets can be connected by either Bluetooth®, USB connection or aux-in. Please note you may need to change your connection method (i.e. from Bluetooth® to USB cable) if you want to access another function on your device. Certain operations with certain devices may require special leads.









1. 4.2-inch colour driver information display. The standard size screen available in the Insignia range, the 4.2-inch high quality display allows you to view your music files and phone contacts. It's also where you view driver assistance functions including the front camera, radar-based safety systems and satellite navigation too, when fitted.

2. BOSE® sound system. Take your seats in a portable concert hall. The optional 8-speaker system delivers unprecedented performance, immersing you and your passengers in world-class surround sound. The aural experience is astonishing, front and rear.

**3. 4. 8-inch digital driver instrument display.**\*\* With the optional 8-inch digital cluster your instrument display can be configured to view in two distinct modes – Sport or Tour. 'Sport' mode (image 3) displays a traditional needle-style display with vehicle information including trip computer data. The 'Tour' mode (image 4) displays a digital read-out of your speed together with audio data, such as the current track or the radio station that you are listening to. When travelling abroad the display can be changed to km/h. For models fitted with the optional FlexRide system, the display can be synchronised with the driving mode.

\*\*8-inch digital driver instrument display is optional at extra cost on all models in combination with the optional IntelliLink infotainment systems.

# VAUXHALLOn Star®

### YOUR PERSONAL ON BOARD ASSISTANT

Vauxhall OnStar<sup>1</sup> gives you an incomparable feeling of safety, 24/7, 365 days a year.

Best of all it's free of charge for the first 12 months on Insignia Limited Edition and Elite models\*. Even for your 4G Wi-Fi Hotspot<sup>2</sup> you will get a free data trial period<sup>3</sup>.

Driving will never be the same again.



### WHAT ONSTAR CAN DO FOR YOU



#### Automatic Crash Response.

In the event of a crash, built-in vehicle sensors automatically alert an OnStar advisor, who will be immediately connected to your car. The advisor will assess the situation and if needed notify the emergency services and provide them with your exact GPS location<sup>1</sup>.



#### 4G Wi-Fi Hotspot<sup>2</sup>.

Your car is online! The extra-powerful OnStar roof antenna gives you a stable and quick Internet connection and creates a Wi-Fi Hotspot<sup>2</sup> for up to seven devices<sup>1</sup>.

#### Smartphone App.

At the touch of a button, remotely lock/unlock your doors, check your oil life or sound the horn and flash the lights<sup>1</sup>.



#### Stolen Vehicle Assistance.

If someone steals your car, call our OnStar advisors and give them the reference number the police gave you. The advisor will then provide the police with the location and prevent your car from being restarted so it can be recovered<sup>1</sup>.



#### Vehicle Diagnostics.

Whenever you want you can ask OnStar to remotely check some of the key systems of your car like engine, transmission, emissions or airbags. If you wish, OnStar can also send you a monthly e-mail with this key data.



#### Destination Download.

Searching for an alternative route, a restaurant, a petrol station or anywhere else you might need? Just press the Service Button! Our advisors will provide you with the address. They can automatically download the location to your Vauxhall's navigation system<sup>1,4</sup>.

#### YOUR PRIVACY. YOUR CALL



You are in control of what OnStar can and cannot do!

- Once you've registered and activated OnStar. you can access every OnStar Service available on Insignia models. To ensure security, several services will ask for your PIN.
- Press and hold the Privacy Button for approximately five seconds to mask your car's location at any time. If you change your mind, press the Privacy Button again for approximately five seconds to reveal your location. Only in emergencies<sup>5</sup> can OnStar override this.
- OnStar Europe Ltd t/a Vauxhall OnStar will never sell your information on. Your information will only be disclosed to OnStar and GM Holdings LLC (USA), its affiliate companies (i.e. Adam Opel AG and General Motors UK Limited), your selected/preferred retailers, companies involved in providing or carrying out the OnStar Services and, at your request, to other service companies.

\*Optional on all other Insignia models. <sup>1</sup>The OnStar Services require activation and are subject to mobile network coverage and availability. Wi-Fi Hotspot service requires account with nominated network operator. <sup>2</sup>4G is subject to mobile network coverage and availability. Charges apply after the free trial period. The OnStar subscription packages could be different from the services included in the free trial package. Check www.vauxhall.co.uk/onstar for terms and conditions, details of availability, coverage and charges. <sup>3</sup>For details please check www.vauxhall.co.uk/onstar <sup>4</sup>An embedded Vauxhall navigation unit and map data are requirements for this service. <sup>3</sup>In events such as a crash or if your vehicle is stolen.

### HOW CAN I GET ONSTAR?

Vauxhall OnStar is standard on Limited Edition and Elite and is available as an extra cost option on all other models.

#### To get it:

- 1. Request OnStar when you order your new Vauxhall Insignia.
- 2. On Star will send you an e-mail invitation so you can activate your account.
- 3. Complete your registration and set up your preferences.
- 4. OnStar is ready to go!

After the 12-month free trial period, you can decide to order a continuation of the OnStar services. This will be subject to a fee.

You can purchase 4G Wi-Fi Hotspot<sup>1</sup> data packages separately from the nominated network provider by following the instructions on www.vauxhall.co.uk/onstar Charges apply after the free trial period.

To find out more, visit www.vauxhall.co.uk/onstar

<sup>1</sup>4G is subject to mobile network coverage and availability.



34 | My Vauxhall





### HOW MY VAUXHALL SERVICES DO MORE FOR YOU

My Vauxhall is your one-stop shop to manage everything to do with your Vauxhall – from your Vauxhall OnStar account to organising your vehicle's next service to rewards and exclusive offers. Everything is targeted to you and the Vauxhall you drive.

- Manage your Vauxhall take care of your Vauxhall online, book a service
- Access your Vauxhall OnStar Services get diagnostics reports, manage your subscription and more
- Exclusive offers stay up to date on special offers, latest news and current events
- Retailer locator find your nearest Vauxhall retailer


If you already are a Vauxhall OnStar customer, you can access all the My Vauxhall services. Otherwise, you can register for My Vauxhall by following these easy steps:

- 1. When you order your car, your retailer will go through a simple pre-registration with you.
- 2. We will send you an e-mail invitation so you can activate your account.
- 3. Complete your registration.
- 4. My Vauxhall is ready to go!

To easily access My Vauxhall from your smartphone, just download the app from the Google Play Store or from Apple iTunes App Store.

#### FREQUENT TRAVEL HAS ITS PRIVILEGES

**Business or pleasure, the Insignia caters for both.** From an extensive luggage allowance to tailored materials and personalised seat adjustment, every feature has been specifically designed to get you through your day.



fine tune the lumbar adjustment and extend the seat cushion, giving your upper body and legs greater support where it's needed most. The seat has won the coveted AGR\* seal of approval for helping to prevent the back pain and tension suffered by some car occupants. Standard on Limited Edition, SRi, SRi VX-Line, optional on all other models (optional Brandy Nappa seats illustrated).

**2. High-capacity boot.** Every Insignia has been designed with both style and practicality in mind. The hatchback can hold an impressive 530 litres with the rear seats in place while Tourer models offer up to 1530 litres with the rear seats folded.

1. Ergonomic sports driver's seat. The perfect choice for long-distance drivers, the seat adjusts to suit the driver's posture by letting you

**3. Steering wheel mounted audio controls.** Control your multi-media devices and keep your hands where you need them. The steering wheel mounted audio controls not only let you adjust the volume but skip tracks, change radio stations and take or make phone calls using the Bluetooth<sup>®</sup> facility.

**4. Keyless entry and start.** The keyless system with key fob recognition and vehicle locking provides added security. Quick and easy, the system increases convenience in day-to-day operation.



VX\_N\_INS\_20487



# DESIGN

Hatchback/Sports Tourer

## Standard features include:

- 17-inch structure wheels
- Digital radio
- Bluetooth<sup>®</sup> connectivity
- USB connection and aux-in socket
- CD/MP3 CD player/stereo radio
- LED daytime running lights
- Leather-covered steering wheel

- Cruise control
- Trip computer
- Electric four-way lumbar adjustment on driver's seat
- Electric height-adjustable driver's seat
- Remote control security alarm
- Remote control central deadlocking
- Electronic climate control
- Automatic lighting control



- Electrically operated front windows
- Electrically adjustable/heated door mirrors
- Reach- and rake-adjustable steering wheel

| Diesel Engines                   | Insurance groups (ABI |
|----------------------------------|-----------------------|
| 1.6CDTi (136PS) S/S ecoFLEX      | 178                   |
| 1.6CDTi (136PS) automatic        | 175                   |
| 2.0CDTi (170PS) S/S ecoFLEX Blu  |                       |
| 2.0CDTi (170PS) automatic BlueIn | jection 22E           |

| Petrol Engines                               | Insurance groups (ABI) |
|----------------------------------------------|------------------------|
| 1.8i (140PS)*                                | 14E                    |
| 1.4i Turbo (140PS) S/S                       | 15E                    |
| *Hatchback models only.<br>S/S = Start/Stop. |                        |



Model illustrated features Premium Sensory Pack, FlexRide, front and rear parking distance sensors, and Flip Chip Silver two-coat metallic paint, all optional at extra cost.



Company car drivers can experience Insignia Design for themselves via our free 3 Day Test Drive programme. Please see back cover for more details.



# LIMITED EDITION

Hatchback/Sports Tourer

## Features over and above Design include:

- 18-inch bi-colour alloy wheels
- Vauxhall OnStar
- VXR Styling Pack comprising: Body-colour front lower spoiler, side sills, rear lip spoiler (not available on Sports Tourer) and rear lower skirt

- VX-Line leather-covered electrically heated sports steering wheel
- VX-Line leather-covered gear knob (manual models only)
- Driver's ergonomic sports seat with extendable seat cushion
- Sports pedals
- Electrically heated sports front seats



- Front and rear parking distance sensors
- Front fog lights
- High-pressure headlight washers
- Visible single exhaust tailpipe

| Diesel Engines                   | Insurance groups (ABI) |
|----------------------------------|------------------------|
| 1.6CDTi (136PS) S/S ecoFLEX      | 18E                    |
| 1.6CDTi (136PS) automatic*       | 18E                    |
| 2.0CDTi (170PS) S/S ecoFLEX Blu  |                        |
| 2.0CDTi (170PS) automatic BlueIn | jection 23E            |

| Petrol Engines                               | Insurance groups (ABI) |
|----------------------------------------------|------------------------|
| 1.8i (140PS)*                                | 15E                    |
| 1.4i Turbo (140PS) S/S*                      | 16E                    |
| *Hatchback models only.<br>S/S = Start/Stop. |                        |



Model illustrated features Navi 900 IntelliLink infotainment system, FlexRide, advanced park assist, Sight and Light Pack, 19-inch atomic alloy wheels and Summit White brilliant paint, all optional at extra cost.





# Features over and above Design include:

- 17-inch 7-spoke alloy wheels
- Lowered and uprated sports suspension\*
- Sports pedals\*
- Leather-covered sports steering wheel\*
- Driver's ergonomic sports seat with extendable seat cushion

- Front fog lights
- Electrically operated rear windows
- Dark-tinted rear windows \*Excludes ecoFLEX models.



| Diesel Engines                    | Insurance groups (ABI) | Petrol Engines          |
|-----------------------------------|------------------------|-------------------------|
| 1.6CDTi (136PS) S/S ecoFLEX       | 17E                    |                         |
| 1.6CDTi (136PS) S/S               | 17E                    | 1.4i Turbo (140PS) S/S* |
| 1.6CDTi (136PS) automatic*        | 17E                    |                         |
| 2.0CDTi (170PS) S/S ecoFLEX Blu   | elnjection 23E         | S/S = Start/Stop.       |
| 2.0CDTi (170PS) S/S BlueInjection |                        |                         |
| 2.0CDTi (170PS) automatic BlueIn  | jection 22E            |                         |



Insurance groups (ABI)

14E 15E

Model illustrated features Navi 900 IntelliLink infotainment system, FlexRide, front camera system, Sight and Light Pack and Shiny Rock two-coat metallic paint, all optional at extra cost.

Please note: Facia/door inserts and steering wheel differ from those illustrated on ecoFLEX models. Please refer to page 65 for further details.



Company car drivers can experience Insignia SRi for themselves via our free 3 Day Test Drive programme. Please see back cover for more details.



# **SRi VX-LINE**

Hatchback/Sports Tourer

# Features over and above SRi include:

- 19-inch atomic alloy wheels
- VXR Styling Pack comprising:
- Body-colour front lower spoiler, side sills, rear lip spoiler (not available on Sports Tourer) and rear lower skirt
- VX-Line leather-covered sports steering wheel

- VX-Line leather-covered gear knob (manual models only)
- Visible single exhaust tailpipe (excluding 2.0i Turbo)
- Visible dual branch exhaust tailpipes (2.0i Turbo)



| Diesel Engines                   | Insurance groups (ABI) |
|----------------------------------|------------------------|
| 1.6CDTi (136PS) S/S              | 17E                    |
| 1.6CDTi (136PS) automatic*       | 17E                    |
| 2.0CDTi (170PS) S/S ecoFLEX Blu  | elnjection 23E         |
| 2.0CDTi (170PS) automatic BlueIr | jection 22E            |

| Petrol Engine                                | Insurance groups (ABI) |
|----------------------------------------------|------------------------|
| 2.0i Turbo (250PS) S/S                       | 26E                    |
| *Hatchback models only.<br>S/S = Start/Stop. |                        |



Model illustrated features Navi 900 IntelliLink infotainment system, Sight and Light Pack, FlexRide, front and rear parking distance sensors and Lava Red brilliant paint, all optional at extra cost.



Company car drivers can experience Insignia SRi VX-Line for themselves via our free 3 Day Test Drive programme. Please see back cover for more details.





# Features over and above Design include:

- 17-inch 7-spoke alloy wheels
- Electrically operated rear windows
- Rain-sensitive windscreen wipers
- Automatic lighting control with tunnel detection

- Anti-dazzle rear-view mirror
- Chrome-effect side window surround



| Diesel Engines                   | Insurance groups (ABI) |
|----------------------------------|------------------------|
| 1.6CDTi (136PS) S/S ecoFLEX      | 17E                    |
| 1.6CDTi (136PS) automatic        | 17E                    |
| 2.0CDTi (170PS) S/S ecoFLEX Bl   | uelnjection 23E        |
| 2.0CDTi (170PS) automatic Blueli | njection* 22E          |

| Petrol Engine                                | Insurance groups (ABI) |
|----------------------------------------------|------------------------|
| 1.4i Turbo (140PS) S/S*                      | 15E                    |
| *Hatchback models only.<br>S/S = Start/Stop. |                        |



Model illustrated features Navi 900 IntelliLink infotainment system, dual-zone electronic climate control, FlexRide and Sovereign Silver two-coat metallic paint, all optional at extra cost.



Company car drivers can experience Insignia SE for themselves via our free 3 Day Test Drive programme. Please see back cover for more details.



# **TECH LINE**

Hatchback/Sports Tourer

# Features over and above Design include:

- Navi 900 IntelliLink sat nav system with touchscreen
- 17-inch 7-spoke alloy wheels
- Anti-dazzle rear-view mirror
- Automatic lighting control with tunnel detection
- Rain-sensitive windscreen wipers

- Electrically operated rear windows
- Chrome-effect side window surround



| Diesel Engines                  | Insurance groups (ABI) |
|---------------------------------|------------------------|
| 1.6CDTi (136PS) S/S ecoFLEX     | 17E                    |
| 1.6CDTi (136PS) automatic       | 18E                    |
| 2.0CDTi (170PS) S/S ecoFLEX BI  |                        |
| 2.0CDTi (170PS) automatic Bluel | njection 22E           |

| Petrol Engine                                | Insurance groups (ABI) |
|----------------------------------------------|------------------------|
| 1.4i Turbo (140PS) S/S*                      | 15E                    |
| *Hatchback models only.<br>S/S = Start/Stop. |                        |



Model illustrated features 8-inch digital instrument cluster, dual-zone electronic climate control, FlexRide and Cosmic Grey two-coat metallic paint, all optional at extra cost.



Company car drivers can experience Insignia Tech Line for themselves via our free 3 Day Test Drive programme. Please see back cover for more details.





# Features over and above SE include:

- Dual-zone electronic climate control
- 18-inch 10-spoke alloy wheels (excluding Sports Tourer 1.6CDTi (136PS) automatic models)
- 17-inch 7-spoke alloy wheels (Sports Tourer 1.6CDTi (136PS) automatic models only)
- Vauxhall OnStar
- Front and rear parking distance sensors

- Front fog lights
- Intelligent AFL with high-pressure headlight washers
- Leather trim with heated front seats
- Eight-way electrically adjustable driver's seat with memory
- Electric height and lumbar adjustment for front passenger's seat
- Electrically foldable door mirrors
- Dark-tinted rear windows (Sports Tourer models only)



| Diesel Engines                   | Insurance groups (ABI) |
|----------------------------------|------------------------|
| 1.6CDTi (136PS) S/S ecoFLEX      | 18E                    |
| 1.6CDTi (136PS) automatic        | 18E                    |
| 2.0CDTi (170PS) S/S ecoFLEX Blu  | uelnjection 23E        |
| 2.0CDTi (170PS) automatic BlueIr | njection 23E           |
|                                  |                        |

S/S = Start/Stop.



Model illustrated features Navi 900 IntelliLink infotainment system, FlexRide, front camera system, advanced park assist, Sport Seats Leather Pack and Emerald Green two-coat pearlescent paint, all optional at extra cost.



Company car drivers can experience Insignia Elite for themselves via our free 3 Day Test Drive programme. Please see back cover for more details.



# WHEELS AND TYRES

**Rounding off.** A distinctive set of alloy wheels provide the perfect finish to any model and Insignia doesn't disappoint. There's a choice of designs for almost every model including 20-inch options on some variants.

## STANDARD WHEELS AND TYRES



17-inch structure wheels 225/55 R 17 tyres.



17-inch 7-spoke alloy wheels 225/55 R 17 tyres.



19-inch atomic alloy wheels 245/40 R 19 tyres.





18-inch bi-colour alloy wheels 245/45 R 18 tyres.

Please note: An emergency tyre inflation kit is standard on all Insignia models in lieu of a spare wheel. A choice of space-saver or full-size 17-inch steel spare wheel and tyre is available on most models as an extra-cost option. Fitting the full-size spare wheel will reduce luggage capacity. Not available on vehicles fitted with VXR Styling Pack or 19-inch or 20-inch alloy wheels.



18-inch 10-spoke alloy wheels 245/45 R 18 tyres.

### **OPTIONAL WHEELS AND TYRES<sup>+</sup>**



18-inch 5-twinblade alloy wheels 245/45 R 18 tyres.

# LIMITED EDITION



19-inch atomic alloy wheels 245/40 R 19 tyres.

# VX N INS\_20224\_WR8

SRi<sup>++</sup>/SRi VX-LINE

19-inch turbine alloy wheels 245/40 R 19 tyres.

#### SRi<sup>++</sup>/SRi VX-LINE



20-inch bi-colour alloy wheels 245/35 R 20 tyres.

#### DESIGN#/SE#/TECH LINE#



18-inch 10-twinspoke alloy wheels 245/45 R 18 tyres.



19-inch 10-spoke alloy wheels 245/40 R 19 tyres.



20-inch multi-spoke alloy wheels 245/35 R 20 tyres.

\*Sports Tourer 1.6CDTi (136PS) automatic models only. \*\*Not available on Sports Tourer 1.6CDTi (136PS) automatic models. †Optional at extra cost. †Not available on ecoFLEX models. #Available as part of Plus Pack. Not available on Sports Tourer 1.6CDTi (136PS) automatic models.



1. VXR Styling Pack. The VXR Styling Pack was specifically designed to complement perfectly the car's design. Body-colour front spoiler, side sills, rear lip spoiler (not Sports Tourer models) and rear lower skirt, plus a visible single or dual-branch exhaust tailpipe(s)\* (excluding 1.8i) adds extra presence to an already visually striking car. The Limited Edition and SRi VX-Line models feature the VXR Styling Pack as standard.

# **VXR STYLING**

VXR styling products allow you to connect with the performance and excitement at the heart of the VXR brand. Inspired by those same values, we have created a definitive line-up of VXR styling products that will add a degree of individuality to any Insignia.

Elite model illustrated features VXR Styling Pack and Summit White brilliant paint, optional at extra cost.

SRi model illustrated features Adaptive Forward Lighting, 20-inch bi-colour alloy wheels, VXR Styling Pack and Summit White brilliant paint, optional at extra cost.


\*Depending on engine variant.



# ACCESSORIES

The Insignia was created to satisfy the most demanding of drivers. Quality, comfort and technical specifications are the best they've ever been. Should you wish to add a touch of individuality to your Insignia, Vauxhall offers an exhaustive range of dedicated accessories to help you do just that.

Whatever your reason to accessorise, there's certain to be a Genuine Vauxhall Accessory with your name on it, ready to be fitted by trained Vauxhall professionals. We've featured here just a small selection of what's available, so please check with your Vauxhall retailer for Insignia accessory information, or visit our website at www.vauxhall.co.uk/accessories







1. Thule bicycle carrier. This sturdy towbar-mounted carrier is easy to attach and takes up to two bikes, with an extension available for a third bike if need be. Tilt it to the side with one hand to access the boot.

**2.** Thule roof box and base carrier. A wide range of Thule roof boxes are available to fit the base carrier system.

**3. Rigid cargo liner.** When you have lots of little items to load, this made-to-measure liner is a must. It lets you lift everything in and out in one go, and the edge has a lip which helps keep the loadspace stain-free even if liquids accidentally spill.





**4. Privacy shades.** Keep the Insignia interior cooler on long trips in hot weather and protect passengers and possessions from prying eyes.

**5. iPad cradle**. This purpose-designed cradle provides secure and convenient in-vehicle location of an iPad 2 or 3. You can also revolve it 360° and tilt it by 15° for perfect on-the-move viewing.

# INSIGNIA VXR SUPERSPORT

There's no getting away from it. Insignia VXR SuperSport delivers.









**1. Oozing with style.** Insignia VXR SuperSport offers maximum comfort in its dynamic sporting interior. Recaro sports front seats, VXR gear knob and floor mats complement the VXR's impressive interior styling and sporting heritage.

2. Take control. Navi 900 IntelliLink lets you take full control of your driving environment. Complete with digital radio and 8-inch digital instrument cluster with G-force meter, everything you need is just a tap or swipe away.

PERFORMANCE TO THRILL PRESENCE TO INSPIRE

Injected with attitude, the Insignia VXR SuperSport has plenty to say. And there's no doubt that the VXR SuperSport says everything about performance. A 2.8 litre V6 Turbo that develops 325PS and a massive 435Nm of torque. With 0-60mph acceleration in just 5.6 seconds\*. And with an unrestricted top speed, the new SuperSport realises this VXR's true performance potential\*\*.

But the Insignia VXR SuperSport is not just about absolute power. But absolute control. An adaptive 4X4 system, electronic Limited Slip Differential (eLSD), HiPerStrut front suspension system and high-performance Brembo brakes put the driver in total command. Because we understand that with power, comes responsibility.

When it comes to identity, Insignia VXR SuperSport has mass appeal. Available in three distinct models; saloon, hatchback and Sports Tourer, each model has clearly got something to say. For more information just log on to www.vxr.co.uk

\*Manual hatchback models. \*\*Where permitted. General Motors UK Ltd. does not condone irresponsible driving.





# **COLOURS**\*

**Premium accents.** Prestigious colour options – including eye-catching metallic and pearlescent finishes – provide the perfect complement to Insignia's smart, contemporary lines.



# SOLID



Royal Blue

# **TWO-COAT METALLIC**



Flip Chip Silver



Aurum Green

# **TWO-COAT PEARLESCENT**



Macadamia

# BRILLIANT



Lava Red (two-coat)



Mineral Black



Shiny Rock



Emerald Green



Summit White



Cosmic Grey



Sovereign Silver



Dark Sea Blue

\*Please refer to the latest Insignia Price and Specification Guide available from www.auxhall.co.uk for details of colour availability by model and price. Due to the limitations of the printing process, the colours reproduced may vary slightly from the actual paint colour. As a result, they should be used as a guide only. Your Yauxhall retailer has a comprehensive display of our paint samples.

# **INTERIOR TRIMS**

**Comfort zone.** High quality fabrics – including a choice of leather options – underscore Insignia's premium status.

# **CLOTH TRIM**



Design models.

Standard on SE and Tech Line models.

BLACK RIBBON



Sports front seats. Standard on Limited Edition and SRi/SRi VX-Line models. Optional\* on Design, SE and Tech Line models.

\*Optional at extra cost.

Due to the limitations of the printing process, the trims reproduced may vary slightly from the actual trim material. As a result they should be used as a guide only.

## LEATHER TRIM

VX\_INS\_23157

# **DÉCOR INSERTS**

## TRIGO COOL

## ECHELON COOL



SE and Tech Line plus Elite models with Black Siena/Siena Perforated leather.

# PERFORATED BLACK SIENA



Standard on Elite models. Optional\* on Design, SE and Tech Line models.

**BLACK SIENA** 

#### Sports front seats. Optional\* on Limited Edition, SRi/SRi VX-Line and Elite models.

## PERFORATED SADDLE UP SIENA

No-cost option on Elite models. Optional\* on SE models.

SADDLE UP SIENA



Sports front seats. Optional\* on Elite models.

VX\_INS\_23158



VX\_N\_INS\_20206

and SRi ecoFLEX


models.

Design, Limited Edition

DIAMO BLACK

# VX\_N\_INS\_20208

SRi (excluding ecoFLEX)/SRiVX-Line models and Elite models with Black or Brandy Nappa.



SE and Elite models

with Saddle Up Siena/ Siena Perforated leather.

**BLACK NAPPA** 



Sports front seats. Optional\* on SRi (excluding ecoFLEX)/SRi VX-Line and Elite models.





Sports front seats. Optional\* on Elite models.



65

# Performance, fuel economy, emissions and VED rates – hatchback

|                                                               |                           |                           | rmance<br>rer's figures)         | Fuel economy<br>mpg (litres/100km)# |                            |                    |                                         |                                  |                                | Max. towing                               |
|---------------------------------------------------------------|---------------------------|---------------------------|----------------------------------|-------------------------------------|----------------------------|--------------------|-----------------------------------------|----------------------------------|--------------------------------|-------------------------------------------|
|                                                               | Wheel<br>size<br>(inches) | Maximum<br>speed<br>(mph) | Acceleration<br>0-62mph<br>(sec) | Urban<br>driving                    | Extra-<br>urban<br>driving | Combined<br>figure | CO <sub>2</sub><br>emissions<br>(g/km)# | Vehicle Ex<br>First year<br>rate | cise Duty*<br>Standard<br>rate | weights kg<br>with brakes<br>(w/o brakes) |
| Manual                                                        |                           |                           |                                  |                                     |                            |                    |                                         |                                  |                                |                                           |
| 1.8i (140PS)                                                  | 17/18/19/20               | 127                       | 11.5                             | 27.4 (10.3)                         | 50.4 (5.6)                 | 38.7 (7.3)         | 169                                     | £300                             | £210                           | 1400 (750)                                |
| 1.4i Turbo (140PS) Start/Stop Design/<br>SE/Tech Line         | 17                        | 127                       | 10.9                             | 40.4 (7.0)                          | 65.7 (4.3)                 | 53.3 (5.3)         | 124                                     | £0                               | £110                           | 1250 (750)                                |
| 1.4i Turbo (140PS) Start/Stop SRi                             | 17                        | 127                       | 10.9                             | 39.2 (7.2)                          | 62.8 (4.5)                 | 51.4 (5.5)         | 129                                     | £O                               | £110                           | 1250 (750)                                |
| 1.4i Turbo (140PS) Start/Stop                                 | 18/19/20                  | 127                       | 10.9                             | 39.2 (7.2)                          | 62.8 (4.5)                 | 51.4 (5.5)         | 129                                     | £0                               | £110                           | 1250 (750)                                |
| 2.0i Turbo (250PS) Start/Stop                                 | 19/20                     | 155                       | 7.5                              | 29.1 (9.7)                          | 48.7 (5.8)                 | 39.2 (7.2)         | 169                                     | £300                             | £210                           | 1800 (750)                                |
| 1.6CDTi (136PS) Start/Stop ecoFLEX<br>Design/SE/Tech Line/SRi | 17                        | 130                       | 10.9                             | 62.8 (4.5)                          | 85.6 (3.3)                 | 74.3 (3.8)         | 99                                      | £0                               | £0                             | 1800 (750)                                |
| 1.6CDTi (136PS) Start/Stop ecoFLEX<br>(excluding SRi)         | 18/19/20                  | 130                       | 10.9                             | 60.1 (4.7)                          | 80.7 (3.5)                 | 72.4 (3.9)         | 104                                     | £0                               | £20                            | 1800 (750)                                |
| 1.6CDTi (136PS) Start/Stop SRi                                | 17/18/19/20               | 127                       | 10.9                             | 57.6 (4.9)                          | 76.3 (3.7)                 | 68.9 (4.1)         | 109                                     | £O                               | £20                            | 1800 (750)                                |
| 2.0CDTi (170PS) Start/Stop ecoFLEX<br>Design/SE/Tech Line/SRi | 17                        | 139                       | 9.4                              | 51.4 (5.5)                          | 78.5 (3.6)                 | 65.7 (4.3)         | 114                                     | £0                               | £30                            | 1800 (750)                                |
| 2.0CDTi (170PS) Start/Stop ecoFLEX<br>(excluding SRi)         | 18/19/20                  | 139                       | 9.4                              | 50.4 (5.6)                          | 74.3 (3.8)                 | 62.8 (4.5)         | 118                                     | £0                               | £30                            | 1800 (750)                                |
| 2.0CDTi (170PS) Start/Stop SRi                                | 17/18/19/20               | 139                       | 9.4                              | 50.4 (5.6)                          | 74.3 (3.8)                 | 62.8 (4.5)         | 118                                     | £0                               | £30                            | 1800 (750)                                |
| Automatic                                                     |                           |                           |                                  |                                     |                            |                    |                                         |                                  |                                |                                           |
| 1.6CDTi (136PS) Design/SE/Tech Line                           | 17                        | 124                       | 10.9                             | 46.3 (6.1)                          | 72.4 (3.9)                 | 60.1 (4.7)         | 124                                     | £0                               | £110                           | 1800 (750)                                |
| 1.6CDTi (136PS) SRi                                           | 17                        | 124                       | 10.9                             | 44.8 (6.3)                          | 70.6 (4.0)                 | 57.6 (4.9)         | 129                                     | £0                               | £110                           | 1800 (750)                                |
| 1.6CDTi (136PS)                                               | 18/19/20                  | 124                       | 10.9                             | 44.8 (6.3)                          | 70.6 (4.0)                 | 57.6 (4.9)         | 129                                     | £0                               | £110                           | 1800 (750)                                |
| 2.0CDTi (170PS) Design/SE/Tech Line                           | 17                        | 137                       | 9.4                              | 37.2 (7.6)                          | 68.9 (4.1)                 | 52.3 (5.4)         | 143                                     | £145                             | £145                           | 1800 (750)                                |
| 2.0CDTi (170PS)                                               | 17/18/19/20               | 137                       | 9.4                              | 36.2 (7.8)                          | 67.3 (4.2)                 | 50.4 (5.6)         | 147                                     | £145                             | £145                           | 1800 (750)                                |

# Tyre rating

| Tyre size   | Fuel efficiency | Wet grip    | External noise |                     |  |  |
|-------------|-----------------|-------------|----------------|---------------------|--|--|
| Tyre Size   | group           | performance | Measured (dB)  | Group               |  |  |
| 225/55 R 17 | B-E             | В           | 71             | <b>((+1))</b>       |  |  |
| 245/45 R 18 | C-E             | В           | 68-76          | <b>((;-)()</b> ->)) |  |  |
| 245/40 R 19 | E               | В           | 68             | <b>((+1))</b>       |  |  |
| 245/35 R 20 | E               | В           | 71             | <b>((;+3)</b> )     |  |  |
| 255/35 R 20 | E               | В           | 73             | <b>(((+3))</b>      |  |  |

**Fuel tank capacity** All models: 70 litres (15.4 gallons)

Tyre rating according to EU Regulation 1222/2009

# Performance, fuel economy, emissions and VED rates - Sports Tourer

|                                                               |                           | Performance<br>(manufacturer's figures) |                                  | Fuel economy<br>mpg (litres/100km)# |                            |                    |                                         |                                  |                                | Max. towing                               |
|---------------------------------------------------------------|---------------------------|-----------------------------------------|----------------------------------|-------------------------------------|----------------------------|--------------------|-----------------------------------------|----------------------------------|--------------------------------|-------------------------------------------|
|                                                               | Wheel<br>size<br>(inches) | Maximum<br>speed<br>(mph)               | Acceleration<br>0-62mph<br>(sec) | Urban<br>driving                    | Extra-<br>urban<br>driving | Combined<br>figure | CO <sub>2</sub><br>emissions<br>(g/km)# | Vehicle Ex<br>First year<br>rate | cise Duty*<br>Standard<br>rate | weights kg<br>with brakes<br>(w/o brakes) |
| Manual                                                        |                           |                                         |                                  |                                     |                            |                    |                                         |                                  |                                |                                           |
| 1.4i Turbo (140PS) Start/Stop                                 | 17                        | 124                                     | 11.5                             | 38.7 (7.3)                          | 61.4 (4.6)                 | 50.4 (5.6)         | 131                                     | £130                             | £130                           | 1200 (750)                                |
| 1.4i Turbo (140PS) Start/Stop                                 | 18                        | 124                                     | 11.5                             | 37.7 (7.5)                          | 58.9 (4.8)                 | 48.7 (5.8)         | 136                                     | £130                             | £130                           | 1200 (750)                                |
| 2.0i Turbo (250PS) Start/Stop                                 | 19/20                     | 152                                     | 7.8                              | 28.2 (10.0)                         | 47.9 (5.9)                 | 38.2 (7.4)         | 174                                     | £300                             | £210                           | 1800 (750)                                |
| 1.6CDTi (136PS) Start/Stop ecoFLEX<br>Design/SE/Tech Line/SRi | 17                        | 127                                     | 11.4                             | 61.4 (4.6)                          | 78.5 (3.6)                 | 72.4 (3.9)         | 104                                     | £0                               | £20                            | 1700 (750)                                |
| 1.6CDTi (136PS) Start/Stop ecoFLEX<br>(excluding SRi)         | 18/19/20                  | 127                                     | 11.4                             | 58.9 (4.8)                          | 76.3 (3.7)                 | 68.9 (4.1)         | 109                                     | £0                               | £20                            | 1700 (750)                                |
| 1.6CDTi (136PS) Start/Stop SRi                                | 17/18/19/20               | 124                                     | 11.4                             | 55.4 (5.1)                          | 72.4 (3.9)                 | 65.7 (4.3)         | 114                                     | £0                               | £30                            | 1700 (750)                                |
| 2.0CDTi (170PS) Start/Stop ecoFLEX<br>Design/SE/Tech Line/SRi | 17                        | 137                                     | 9.9                              | 49.6 (5.7)                          | 74.3 (3.8)                 | 62.8 (4.5)         | 119                                     | £0                               | £30                            | 1800 (750)                                |
| 2.0CDTi (170PS) Start/Stop                                    | 17/18/19/20               | 137                                     | 9.9                              | 48.7 (5.8)                          | 70.6 (4.0)                 | 60.1 (4.7)         | 124                                     | £O                               | £110                           | 1800 (750)                                |
| Automatic                                                     |                           |                                         |                                  |                                     |                            |                    |                                         |                                  |                                |                                           |
| 1.6CDTi (136PS)                                               | 17                        | 121                                     | 11.4                             | 44.8 (6.3)                          | 70.6 (4.0)                 | 57.6 (4.9)         | 129                                     | £O                               | £110                           | 1700 (750)                                |
| 2.0CDTi (170PS) Design/Tech Line                              | 17                        | 134                                     | 9.9                              | 36.7 (7.7)                          | 67.3 (4.2)                 | 51.4 (5.5)         | 145                                     | £145                             | £145                           | 1800 (750)                                |
| 2.0CDTi (170PS)                                               | 17/18/19/20               | 134                                     | 9.9                              | 36.2 (7.8)                          | 64.2 (4.4)                 | 49.6 (5.7)         | 149                                     | £145                             | £145                           | 1800 (750)                                |

\* = Correct at time of publication.

# = Fuel consumption information is official government environmental data, tested in accordance with the relevant EU directive. Official EU-regulated test data is provided for comparison purposes and actual performance will depend on driving style, road conditions and other non-technical factors.

The maximum towing weights are based on the ability of the car, with two occupants of 75kg each, to restart on a 12% gradient, which is approximately 1 in 8.3, at sea level. The permitted trailer load applies up to the specified incline and up to an altitude of 1000 metres above sea level. The permissible gross train weight decreases by 10% for every 1000 metres of additional altitude. At altitudes above 1500 metres, the engine output may drop with a corresponding reduction in towing capability. Any extra weight, such as luggage or additional altitude. At altitudes above 1500 metres, the engine output may drop with a corresponding reduction in towing weight. With a trailer fully loaded, **maximum noseweight** should not exceed 85kg. Always fit Vauxhall towing attachments and accessories available from your Vauxhall retailer. They are designed specifically for Vauxhall models and carry a 12-month guarantee.

If you wish to view more comprehensive specifications and technical data this is available online. To download/request a Price and Specification guide or Brochure, please visit www.vauxhall.co.uk/brochure

# Trust Vauxhall

## Company Car Driver 3 Day Test Drive



Our free\* 3 Day Test Drive programme is open to all Company Car Drivers

which allows you to choose any model in the current Vauxhall line-up (excluding all VXR models and Commercial Vehicles), with full insurance cover provided, to give you a meaningful length of time to make an informed decision about your next company car.

DAY TEST DRIVE

To book your free\* test drive just log on to www.vauxhall3dtd.co.uk or call 0870 240 4848\*\*



#### Fleet Customer Services

Our dedicated support services for fleet decision makers include factory demonstrators and information on whole life costs, company car taxation and finance.

For further information please call 0870 010 0651

### E10 Fuel

E10 fuel is cleared for use in all petrol-engined Vauxhall vehicles excluding models with the 2.2 litre direct injection petrol engine (code Z22YH) used in Vectra, Signum and Zafira models. Owners of these vehicles should continue to use regular unleaded or premium unleaded petrol.

#### Proud Sponsor of Home Nations Football



#### For more information...

For a brochure on any Vauxhall model (up to a maximum of three per caller) or location of your nearest Vauxhall retailer please call 0345 600 1500

Alternatively, details can be found on our website at www.vauxhall.co.uk

#### Join us online:





Scan this QR code with vour smartphone for more information. Don't forget to download a QR reader from your app store first

OnStar Europe Ltd t/a Vauxhall OnStar will never sell your information on. Your information will only be disclosed to OnStar and GM Holdings LLC (USA), its affiliate companies (e.g. Adam Opel AG and General Motors UK Limited), your selected/preferred retailers, companies involved in providing or carrying out the OnStar Services and, at your request, to other service companies.

Privacy Policy - General Motors UK Ltd, General Motors Holdings LLC (Michigan, USA) and OnStar Europe Ltd may process your data for marketing. market research, tracking sales data and to contact you. On request, you can stop the processing of your personal data for marketing at any time. Your personal details may be shared within the General Motors Group and suppliers, retailers and agents for the above purposes - we will not share your personal details with third parties for their independent use. The data may be transferred outside the European Economic Area (EEA). All steps reasonably necessary will be taken to ensure that your data is treated securely and in accordance with applicable laws. Please read our privacy policy - www.vauxhall.co.uk/privacy for more detail.

\*The free 3 Day Test Drive programme is open to Company Car Drivers and excludes fuel and lubricants; congestion charges; parking and speeding fines and the £250 insurance excess (if applicable). It features a wide selection of models from the Vauxhall range (excluding all VXR models and Commercial Vehicles and subject to availability). Drivers must be aged 25 years or over, have held a full driving licence for at least a year and hold a major credit card. You will need to have your driving licence (and proof of identity (i.e. passport) where the driving licence is not a photocard licence) when your car is delivered. While every effort will be made to ensure that at least 3 days are provided for the test drive. this cannot always be guaranteed due to delivery and collection dates and timings. Available for UK Mainland only, Terms and conditions apply. \*\* Telephone lines open Monday-Friday 9.00am to 5.00pm excluding Bank Holidays. Calls may be recorded or monitored for quality and/or training purposes.

Every effort has been made to ensure that the contents of this publication were accurate and up-to-date at the time of going to press (July 2016). Vauxhall vehicles are equipped with components manufactured by various General Motors operating units and outside suppliers. The Company reserves the right to alter specifications and withdraw products from sale without notice. Any such alterations will be notified to Vauxhall retailers at the earliest opportunity: please consult your local retailer for the latest information. The specifications detailed within this brochure are not necessarily applicable to alternative models such as Special Editions. Details of any such models will be contained in specific literature or found on the Vauxhall website. Please note that Vauxhall retailers are not the agents of General Motors UK Limited and are not authorised to bind the Company by any specific or implied undertaking or representation. It is advisable to ensure that your motor insurance policy provides adequate cover for additional fitted options and accessories. Please note accessories shown are for illustrative purposes only. As part of Vauxhall's policy of environmental care, this brochure is printed on paper manufactured using Elemental Chlorine Free pulps from specially farmed, sustainable timber resources. All rights reserved. No part of this publication may be reproduced in any form or by any means, without the prior written permission of General Motors UK Limited.

©2016 General Motors UK Limited General Motors UK Limited, Luton LU1, 3YT IT00150770 Published July 2016

