# INSIGNIA PRICE/SPECIFICATION GUIDE

20 November 2018 | Model Year 2019.5



P

Insignia

# **INSIGNIA** RANGE HIGHLIGHTS



### DESIGN

### OTR from £19.290

### Standard features include:

### Exterior convenience / styling:

- 17-inch bi-colour structure wheels (1.6 diesel ecoTEC models)
- 17-inch five twin-spoke alloy wheels (excluding 1.6 diese)
- ecoTEC models)
- Automatic lighting control
- Electrically operated front / rear windows
- Electrically adjustable / heated door mirrors

### Interior convenience / styling:

- Air conditioning
- · Leather-covered steering wheel
- Steering wheel audio / phone / cruise controls
- Steering column adjustable for reach / rake

### Infotainment:

- Multimedia audio svstem
- 7-inch colour touchscreen
- Bluetooth<sup>®</sup> / Apple CarPlay<sup>™</sup> / Android Auto<sup>™</sup>

### • Seven speakers (five front, two rear)

### Safety / security:

- Electronic Stability Programme (ESP)
- Anti-lock Braking System (ABS)
- Driving Assistance Pack One
- Six airbags
- Keyless start
- Security alarm system (Thatcham approved, T1)

### **DESIGN NAV**

### OTR from £20.085

### Design Nav models additional feature:

Multimedia Navi Pro system

- Fully integrated European sat nav system
- 8-inch colour touchscreen







### SRi

### Features over Design:

- Exterior convenience / styling:
- 17-inch five twin-spoke alloy wheels
- Front foa lights
- Rear spoiler (Grand Sport models)
- Rain-sensitive windscreen wipers
- Silver-effect roof rails (Sports Tourer models)
- Front and rear parking sensors

### Interior convenience / styling:

- AGR active front seats
- Sports pedals
- Dual-zone electronic climate control
- · Illuminated vanity mirrors
- Storage pockets on front seat backs
- Ambient LED lighting in front doors
- Twin rear USB sockets
- Auto-dimming rear-view mirror

### SRi NAV

### **OTR from £22.850**

OTR from £22.055

### SRi Nav models additional feature:

- Multimedia Navi Pro system
- Fully integrated European sat nav system
- 8-inch colour touchscreen





### SRi VX-LINE NAV

### OTR from £24.070

Features over SRi

### Exterior convenience / styling:

- 17-inch five twin-spoke alloy wheels (1.6 diesel manual models)
- 18-inch five-spoke alloy wheels (excluding 1.6 diesel manual and 1.6 (200PS) Turbo models)
- 20-inch five twin-spoke alloy wheels (1.6 (200PS) Turbo models)
- VX-Line Styling Pack
- Sports-style front and rear bumpers
- Side sills
- Visible exhaust tailpipe (excluding Grand Sport 1.5 (165PS) Turbo and 1.6 (136PS) Turbo D models)

### Interior convenience / styling:

- Heated, flat-bottom, leather-covered VX-Line steering wheel
- Dark fabric headlining
- 4.2-inch colour information display

### Infotainment:

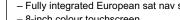
- Multimedia Navi Pro system
- Fully integrated European sat nav system - 8-inch colour touchscreen







18-inc

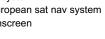












# **INSIGNIA** RANGE HIGHLIGHTS



### DESIGN

### OTR from £19.290

### Standard features include:

### Exterior convenience / styling:

- 17-inch bi-colour structure wheels (1.6 diesel ecoTEC models)
- 17-inch five twin-spoke alloy wheels (excluding 1.6 diese)
- ecoTEC models)
- Automatic lighting control
- Electrically operated front / rear windows
- Electrically adjustable / heated door mirrors

### Interior convenience / styling:

- Air conditioning
- · Leather-covered steering wheel
- Steering wheel audio / phone / cruise controls
- Steering column adjustable for reach / rake

### Infotainment:

- Multimedia audio svstem
- 7-inch colour touchscreen
- Bluetooth<sup>®</sup> / Apple CarPlay<sup>™</sup> / Android Auto<sup>™</sup>

### • Seven speakers (five front, two rear)

### Safety / security:

- Electronic Stability Programme (ESP)
- Anti-lock Braking System (ABS)
- Driving Assistance Pack One
- Six airbags
- Keyless start
- Security alarm system (Thatcham approved, T1)

### **DESIGN NAV**

### Design Nav models additional feature:

Multimedia Navi Pro system

- Fully integrated European sat nav system
- 8-inch colour touchscreen







### **TECH LINE NAV**

### Features over Design:

### Exterior convenience / styling:

- 17-inch five twin-spoke alloy wheels
- Rain-sensitive windscreen wipers
- Front and rear parking sensors
- Silver-effect roof rails (Sports Tourer models)

#### Interior convenience / styling:

- Dual-zone electronic climate control
- AGR active drivers seat
- Twin rear USB sockets
- Auto-dimming rear-view mirror
- 4.2-inch colour information display
- · Driver's seat tilt and lumbar adjustment
- · Front passenger's seat height adjustment

### Infotainment:

- Multimedia Navi Pro system
- Fully integrated European sat nav system
- 8-inch colour touchscreen



OTR from £22.645

### ELITE NAV

### OTR from £25.275

Features over Tech Line Nav.

### Exterior convenience / styling:

- 17-inch five twin-spoke alloy wheels (1.6 diesel manual models)
- 18-inch bi-colour alloy wheels (excluding 1.6 diesel manual, 1.6 (200PS) Turbo and 2.0 (210PS) BiTurbo D 4X4 models)
- 20-inch five twin-spoke alloy wheels (1.6 (200PS) Turbo and (210PS) BiTurbo D 4X4 models)
- IntelliLux LED<sup>®</sup> matrix headlights
- Front fog lights
- Dark-tinted rear windows
- Torque vectoring system (4X4 models)

### Interior convenience / styling:

- AGR active front seats
- Leather seat facings
- Heated front seats
- 8-inch colour information display

### Infotainment:

 Bose<sup>®</sup> premium sound system (2.0 (210PS) BiTurbo D 4X4 models)

17-inc










OTR from £20.085





# **INSIGNIA** RANGE HIGHLIGHTS



### OTR from £36.965

#### Features over Tech Line Nav:

#### Exterior convenience / styling:

- 20-inch five twin-spoke alloy wheels
- GSi front and rear bumpers
- GSi side sills

**GSi NAV** 

- GSi rear spoiler (Grand Sport models)
- Visible exhaust tailpipes
- IntelliLux LED<sup>®</sup> matrix headlights
- FlexRide with Competition mode
- Sports chassis
- Dark-tinted rear windows
- Torque vectoring system

### Interior convenience / styling:

- Perforated leather seat facings
- Ergonomic AGR active front seats
- Heated front and outer rear seats
- · Heated, flat-bottom, leather-covered steering wheel
- Head-up display
- 8-inch colour information display
- Dark fabric headlining
- Sports pedals
- FlexOrganiser<sup>®</sup> Pack (Sports Tourer models)

#### Infotainment:

Bose<sup>®</sup> premium sound system



### COUNTRY TOURER

### Standard features include:

### Exterior convenience / styling:

- 18-inch bi-colour five twin-spoke alloy wheels
- Anthracite wheel arch and side sill extensions
- · Front and rear bumpers incorporating silver-effect skid plates
- Silver-effect roof rails
- Front and rear parking sensors
- FlexRide
- Automatic lighting control
- Electrically operated front / rear windows
- Electrically adjustable / heated door mirrors

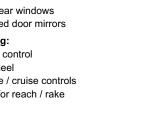
### Interior convenience / styling:

- Dual-zone electronic climate control
- Leather-covered steering wheel
- Steering wheel audio / phone / cruise controls
- Steering column adjustable for reach / rake
- Multimedia Navi Pro system
- Fully integrated European sat nav system

- Seven speakers (five front, two rear)
- Bose<sup>®</sup> premium sound system
- (2.0 (210PS) BiTurbo D 4X4 models)
- Electronic Stability Programme (ESP)
- Anti-lock Braking System (ABS)
- Driving Assistance Pack One
- Six airbags
- Keyless start
- Security alarm system
- (Thatcham approved, T1)







OTR from £26.500

- Bluetooth<sup>®</sup> / Apple CarPlay<sup>™</sup> / Android Auto<sup>™</sup>





### **INSIGNIA DESIGN**

		Gran	d Sport	Sports	s Tourer
		OTR RRP	CO <sub>2</sub> (g/km)	OTR RRP	CO <sub>2</sub> (g/km)
DESI	GN – ON-THE-ROAD PRICES				
Petrol	1.5 (140PS) Turbo	£19,290	129	£20,850	131
	1.5 (165PS) Turbo	£19,590	129	£21,150	131
	1.5 (165PS) Turbo auto	£21,230	138	£22,750	144
Diesel	1.6 (110PS) Turbo D ecoTEC BlueInjection	£19,690	116	£21,190	121
	1.6 (136PS) Turbo D BlueInjection	£20,190	121	£21,690	125
	1.6 (136PS) Turbo D auto BlueInjection	£22,100	137	£23,600	139
	2.0 (170PS) Turbo D BlueInjection	_	_	£22,800	145
	2.0 (170PS) Turbo D auto BlueInjection	-	-	£24,400	148
DESI	GN NAV – ON-THE-ROAD PRIC	CES			
Petrol	1.5 (140PS) Turbo	£20,085	129	£21,645	131
	1.5 (165PS) Turbo	£20,385	129	£21,945	131
	1.5 (165PS) Turbo auto	£22,025	138	£23,545	144
Diesel	1.6 (110PS) Turbo D ecoTEC BlueInjection	£20,485	116	£21,985	121
	1.6 (136PS) Turbo D BlueInjection	£20,985	121	£22,485	125
	1.6 (136PS) Turbo D auto BlueInjection	£22,895	137	£24,395	139
	2.0 (170PS) Turbo D BlueInjection	-	_	£23,595	145
	2.0 (170PS) Turbo D auto BlueInjection	_	_	£25,195	148

Please note: On-the-road recommended retail prices (RRP) include VAT at 20%, number plates and delivery to Retailer of £700.00 (inc. £116.67 VAT), 12 months' Vehicle Excise Duty and new vehicle first registration fee of £55.00. Excludes fuel and insurance.

<b>KEY OPTIONS</b>		Total inc. VAT
E Looking good:	Brilliant paint	£285
• • • •	Metallic / pearlescent paint	£605
	Two-coat premium paint	£655
	Tri-coat premium paint	£875
	18-inch bi-colour alloy wheels	£505
Easier parking:	Front and rear parking distance sensors	£460
Sitting comfortably:	Ergonomic driver's active seat	£425
S Fresh air:	Dual-zone electronic climate control	£405
Driving	Driving Assistance Pack Four	
assistance:	Front and rear parking distance sensors / lane change assist with side blind spot alert / rear-view camera / rear cross traffic alert	£650
Practicality:	17-inch steel emergency spare wheel (in lieu of emergency tyre inflation kit)	£110
-	Sight and Light Pack	
	0 0	£240
	Automatic lighting control with tunnel detection / rain-sensitive windscreen wipers / auto-dimming rear-view mirror / high beam assist	2240

For details of these and other options please see Features / Options pages.



### **FEATURES**

#### Infotainment:

- Multimedia audio system
- 7-inch colour touchscreen
- AM/FM/DAB digital radio
- Bluetooth® audio streaming
- Bluetooth® mobile phone portal
- Apple CarPlay<sup>™</sup> / Android Auto<sup>™</sup>
   USB audio connection
- Seven speakers (five front, two rear)

### Interior convenience / styling:

- Air conditioning
- Multi-function trip computer
- · Cruise control with speed limiter
- · Leather-covered steering wheel
- Front centre armrest
- Steering wheel audio / phone / cruise controls
- Steering column adjustable for reach / rake

### Exterior convenience / styling:

- 17-inch bi-colour structure wheels (1.6 diesel ecoTEC models)
- 17-inch five twin-spoke alloy wheels (excluding 1.6 diesel ecoTEC models)
- Automatic lighting control
- · Electrically operated front / rear windows
- Electrically adjustable / heated door mirrors
- Black roof rails (Sports Tourer models)

### Safety / security:

- Driving Assistance Pack One
- Front camera system
- Forward collision alert with automatic city emergency braking
- Following distance indicator
- Lane departure warning with lane assist
- Electronic Stability Programme (ESP)
- Anti-lock Braking System (ABS)
- Six airbags
- Hill start assist
- · ISOFIX child seat mounting points, outer rear seats
- Tyre pressure monitoring system
- LED daytime running lights
- Keyless start
- Remote control central locking
- Security alarm system (Thatcham approved, T1)

### Design Nav models additionally feature:

- Multimedia Navi Pro system
- Fully integrated European sat nav system
- 8-inch colour touchscreen
- Traffic sign recognition



- CO<sub>2</sub> emissions from 116g/km
- Please see www.vauxhall.co.uk/fleet for details.

### **INSIGNIA SRi**

		Grand Sport		Sports Tourer	
		OTR RRP	CO <sub>2</sub> (g/km)	OTR RRP	CO <sub>2</sub> (g/km)
SRi –	ON-THE-ROAD PRICES				
Petrol	1.5 (165PS) Turbo	£22,055	129	£23,615	131
	1.5 (165PS) Turbo auto	£23,695	138	£25,215	144
Diesel	1.6 (110PS) Turbo D ecoTEC BlueInjection	£22,155	116	£23,655	121
	1.6 (136PS) Turbo D BlueInjection	£22,655	121	£24,155	125
	1.6 (136PS) Turbo D auto BlueInjection	£24,565	137	£26,065	139
	2.0 (170PS) Turbo D BlueInjection	£23,765	141	£25,265	145
	2.0 (170PS) Turbo D auto BlueInjection	£25,365	146	£26,865	148
SRi N	AV – ON-THE-ROAD PRICES				
Petrol	1.5 (165PS) Turbo	£22,850	129	£24,410	131
	1.5 (165PS) Turbo auto	£24,490	138	£26,010	144
Diesel	1.6 (110PS) Turbo D ecoTEC BlueInjection	£22,950	116	£24,450	121
	1.6 (136PS) Turbo D BlueInjection	£23,450	121	£24,950	125
	1.6 (136PS) Turbo D auto BlueInjection	£25,360	137	£26,860	139
	2.0 (170PS) Turbo D BlueInjection	£24,560	141	£26,060	145
	2.0 (170PS) Turbo D auto BlueInjection	£26,160	146	£27,660	148

Please note: On-the-road recommended retail prices (RRP) include VAT at 20%, number plates and delivery to Retailer of £700.00 (inc. £116.67 VAT), 12 months' Vehicle Excise Duty and new vehicle first registration fee of £55.00. Excludes fuel and insurance.

<b>KEY OPTIONS</b>		Total inc. VAT
Looking good:	Brilliant paint	£285
<b>U</b>	Metallic / pearlescent paint	£605
	Two-coat premium paint	£655
	Tri-coat premium paint	£875
	18-inch bi-colour alloy wheels	£505
	20-inch five twin-spoke alloy wheels	£995
	VX-Line Styling Pack	C050
	Sports-style bumpers / side sills / visible exhaust tailpipe	£850
Sitting	Leather-covered ergonomic active front seats	£1155
comfortably:	Winter Pack One	£660
	Heated front seats / heated steering wheel / heated windscreen	2000
Driving	Driving Assistance Pack Four	
assistance:	Lane change assist with side blind spot alert / rear-view camera /	£650
ucciotaneor	rear cross traffic alert	
	IntelliLux LED <sup>®</sup> matrix headlights	£1295
Practicality:	17-inch steel emergency spare wheel (in lieu of tyre inflation kit)	£110

For details of these and other options please see Features / Options pages.



### **FEATURES**

#### Infotainment:

- Multimedia audio system
- 7-inch colour touchscreen
- AM/FM/DAB digital radio
- Bluetooth® audio streaming
- Bluetooth® mobile phone portal
- Apple CarPlay<sup>™</sup> / Android Auto<sup>™</sup>
   USB audio connection
- Seven speakers (five front, two rear)

### Interior convenience / styling:

- AGR active front seats
- Dual-zone electronic climate control
- Multi-function trip computer
- Cruise control with speed limiter
- Leather-covered steering wheel
- Front centre armrest
- Steering wheel audio / phone / cruise controls
- Steering column adjustable for reach / rake
- Sports pedals
- Twin rear USB sockets
- Auto-dimming rear-view mirror
- Illuminated vanity mirrors
- Storage pockets on front seat backs
- Ambient LED lighting in front doors

- Exterior convenience / styling:
- 17-inch five twin-spoke alloy wheels
- Front fog lights
  - · Automatic lighting control with tunnel detection
  - Rain-sensitive windscreen wipers
  - · Electrically adjustable / heated door mirrors
  - Rear spoiler (Grand Sport models)
  - Front and rear parking sensors
  - Silver-effect roof rails (Sports Tourer models)

#### Safety / security:

- Driving Assistance Pack One
- Front camera system
- Forward collision alert with automatic city emergency braking
- Following distance indicator
- Lane departure warning with lane assist
- Electronic Stability Programme (ESP)
- Anti-lock Braking System (ABS)
- Six airbags
- · ISOFIX child seat mounting points, outer rear seats
- Tyre pressure monitoring system
- LED daytime running lights
- Security alarm system (Thatcham approved, T1)

### SRi Nav models additionally feature:

- Multimedia Navi Pro system
- Fully integrated European sat nav system
- 8-inch colour touchscreen
- Traffic sign recognition



Please see www.vauxhall.co.uk/fleet for details.

Insignia Price/Specification Guide

6

### **INSIGNIA SRi VX-LINE NAV**

			d Sport CO₂ (g/km)		s Tourer CO₂ (g/km)
SRi V	/X-LINE NAV – ON-THE-ROAI	<b>PRICES</b>			
Petrol	1.5 (165PS) Turbo	£24,070	129	£25,630	131
	1.5 (165PS) Turbo auto	£25,710	138	£27,230	144
	1.6 (200PS) Turbo	£25,610	145	£27,440	151
	1.6 (200PS) Turbo auto	£28,370	153	£29,890	154
Diesel	1.6 (136PS) Turbo D BlueInjection	£24,670	121	£26,170	125
	1.6 (136PS) Turbo D auto BlueInjection	£26,580	137	£28,080	139
	2.0 (170PS) Turbo D BlueInjection	£25,780	141	£27,280	145
	2.0 (170PS) Turbo D auto BlueInjection	£27,380	146	£28,880	148

Please note: On-the-road recommended retail prices (RRP) include VAT at 20%, number plates and delivery to Retailer of £700.00 (inc. £116.67 VAT), 12 months' Vehicle Excise Duty and new vehicle first registration fee of £55.00. Excludes fuel and insurance.

<b>KEY OPTIONS</b>		Total inc. VAT
Cooking good:	Brilliant paint	£285
	Metallic / pearlescent paint	£605
	Two-coat premium paint	£655
	Tri-coat premium paint	£875
	20-inch five twin-spoke alloy wheels	£880
Sitting	Leather-covered ergonomic active front seats	£1155
comfortably:	Winter Pack Four Heated front seats / heated windscreen	£410
Driving assistance:	Driving Assistance Pack Four Lane change assist with side blind spot alert / rear-view camera / rear cross traffic alert	£650
	Head-up display	£290
	IntelliLux LED <sup>®</sup> matrix headlights	£1295
Practicality:	17-inch steel emergency spare wheel (in lieu of emergency tyre inflation kit)	£110
	Wireless charger for mobile devices	£160
	FlexOrganiser® Pack (Sports Tourer models)	£120
	Power tailgate (Sports Tourer models)	£680
	Towing Pack	£685

For details of these and other options please see Features / Options pages.

### FEATURES

### Infotainment:

#### Multimedia Navi Pro system

- Fully integrated European sat nav system
- 8-inch colour touchscreen
- AM/FM/DAB digital radio
- Bluetooth<sup>®</sup> audio streaming
- Bluetooth<sup>®</sup> mobile phone portal
- Apple CarPlay<sup>™</sup> / Android Auto<sup>™</sup>
- USB audio connection
- Seven speakers (five front, two rear)

### Interior convenience / styling:

- AGR active front seats
- Dual-zone electronic climate control
- Multi-function trip computer
- Cruise control with speed limiter
- Steering wheel audio / phone / cruise controls
  Heated, flat bottom, leather-covered VX-Line steering wheel
- Steering club adjustable for reach / rake
- Sports pedals
- Dark fabric headlining
- 4.2-inch colour information display
- Twin rear USB sockets
- Auto-dimming rear-view mirror

### Exterior convenience / styling:

- 17-inch alloy wheels (1.6 diesel manual models)
- 18-inch alloy wheels (excluding 1.6 diesel manual and 1.6 (200PS) Turbo models)
- 20-inch five twin-spoke alloy wheels (1.6 (200PS) Turbo models)
- VX-Line Styling Pack
- Sports-style front and rear bumpers
- Side sills
- Visible exhaust tailpipe (excluding Grand Sport 1.5 (165PS) Turbo and 1.6 (136PS) Turbo D models)

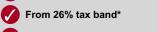
- Rear spoiler (Grand Sport models)
- Chrome-effect upper window trim
- Automatic lighting control with tunnel detection
- · Electrically operated front / rear windows
- · Electrically adjustable / heated door mirrors
- Front and rear parking sensors
- Silver-effect roof rails (Sports Tourer models)

#### Safety / security:

- Driving Assistance Pack One
- Front camera system
- Forward collision alert with automatic city emergency braking
- Following distance indicator
- Lane departure warning with lane assist
- Traffic sign recognition
- Electronic Stability Programme (ESP)
- Anti-lock Braking System (ABS)
- Six airbags
- · ISOFIX child seat mounting points, outer rear seats
- Tyre pressure monitoring system
- LED daytime running lights
- · Remote control central locking
- Security alarm system (Thatcham approved, T1)

P11D price starting at £23,850

COMPANY CAR INFORMATION



- From £104 monthly BiK tax\*
- CO<sub>2</sub> emissions from 121g/km
- Please see www.vauxhall.co.uk/fleet for details.

### **INSIGNIA TECH LINE NAV**

		Grand Sport Sports		Tourer	
		OTR RRP	CO <sub>2</sub> (g/km)	OTR RRP	CO <sub>2</sub> (g/km)
TECH	I LINE NAV – ON-THE-ROAD F	RICES			
Petrol	1.5 (165PS) Turbo	£22,645	129	£24,205	131
	1.5 (165PS) Turbo auto	£24,285	138	£25,805	144
Diesel	1.6 (110PS) Turbo D ecoTEC BlueInjection	£22,745	116	£24,245	121
	1.6 (136PS) Turbo D BlueInjection	£23,245	121	£24,745	125
	1.6 (136PS) Turbo D auto BlueInjection	£25,155	137	£26,655	139
	2.0 (170PS) Turbo D BlueInjection	£24,355	141	£25,855	145
	2.0 (170PS) Turbo D auto BlueInjection	£25,955	146	£27,455	148

Please note: On-the-road recommended retail prices (RRP) include VAT at 20%, number plates and delivery to Retailer of £700.00 (inc. £116.67 VAT), 12 months' Vehicle Excise Duty and new vehicle first registration fee of £55.00. Excludes fuel and insurance.

<b>KEY OPTIONS</b>		Total inc. VAT
Cooking good:	Brilliant paint	£285
<b>•</b> •••	Metallic / pearlescent paint	£605
	Two-coat premium paint	£655
	Tri-coat premium paint	£875
	18-inch bi-colour alloy wheels	£505
	20-inch five twin-spoke alloy wheels	£995
Sitting	Leather-covered ergonomic active front seats	£1155
comfortably:	Winter Pack One	£660
<b>,</b>	Heated front seats / heated steering wheel / heated windscreen	2000
Driving	Driving Assistance Pack Two	£570
assistance:	Automatic cruise control / automatic brake intervention	2310
	Driving Assistance Pack Four	
	Lane change assist with side blind spot alert / rear-view camera /	£650
	rear cross traffic alert	
	Head-up display	£290
	IntelliLux LED <sup>®</sup> matrix headlights	£1295
R Practicality:	17-inch steel emergency spare wheel (in lieu of emergency tyre	£110
	inflation kit)	2110
	Wireless charger for mobile devices	£160
	FlexOrganiser <sup>®</sup> Pack (Sports Tourer models)	£120
	Power tailgate (Sports Tourer models)	£680
	Towing Pack	£685

For details of these and other options please see Features / Options pages.

# North Contraction of the second secon

### FEATURES

### Infotainment:

- Multimedia Navi Pro system
- Fully integrated European sat nav system
- 8-inch colour touchscreen
- AM/FM/DAB digital radio
- Bluetooth® audio streaming
- Bluetooth<sup>®</sup> mobile phone portal
- Apple CarPlay™ / Android Auto™
- USB audio connection
- Seven speakers (five front, two rear)

### Interior convenience / styling:

- Dual-zone electronic climate control
- Multi-function trip computer
- 16-way adjustable driver's seat
- Front centre armrest
- Storage pockets on front seat backs
- Cruise control with speed limiter
- Leather-covered steering wheel
- Steering wheel audio / phone / cruise controls
- Steering column adjustable for reach / rake
- 4.2-inch colour information display
- Twin rear USB sockets
- Auto-dimming rear-view mirror

### Exterior convenience / styling:

- 17-inch five twin-spoke alloy wheels
- Chrome-effect upper window trim
- Rain-sensitive windscreen wipers
- Automatic lighting control with tunnel detection
- · Electrically adjustable/heated door mirrors
- Front and rear parking sensors
- Silver-effect roof rails (Sports Tourer models)

#### Safety / security:

- Driving Assistance Pack One
- Front camera system
- Forward collision alert with automatic city emergency braking
- Following distance indicator
- Lane departure warning with lane assist
- Traffic sign recognition
- Electronic Stability Programme (ESP)
- Anti-lock Braking System (ABS)
- Six airbags
- Hill start assist
- ISOFIX child seat mounting points, outer rear seats
- Tyre pressure monitoring system
- LED daytime running lights
- Security alarm system (Thatcham approved, T1)
- Electronic engine deadlock immobiliser



Please see www.vauxhall.co.uk/fleet for details.

### **INSIGNIA ELITE NAV**

		Grand Sport		Sports Tourer	
		OTR RRP	CO₂ (g/km)	OTR RRP	CO <sub>2</sub> (g/km)
ELITI	E NAV – ON-THE-ROAD PRICES	5			
Petrol	1.5 (165PS) Turbo	£25,275	129	£26,835	131
	1.5 (165PS) Turbo auto	£26,915	138	£28,435	144
	1.6 (200PS) Turbo	£26,815	145	£28,645	151
	1.6 (200PS) Turbo auto	£29,575	153	£31,095	154
Diesel	1.6 (110PS) Turbo D ecoTEC BlueInjection	£25,375	116	£26,875	121
	1.6 (136PS) Turbo D BlueInjection	£25,875	121	£27,375	125
	1.6 (136PS) Turbo D auto BlueInjection	£27,785	137	£29,285	139
	2.0 (170PS) Turbo D BlueInjection	£26,985	141	£28,485	145
	2.0 (170PS) Turbo D auto BlueInjection	£28,585	146	£30,085	148
	2.0 (210PS) BiTurbo D 4X4 auto BlueInjection	£29,910	184	£31,410	187

Please note: On-the-road recommended retail prices (RRP) include VAT at 20%, number plates and delivery to Retailer of £700.00 (inc. £116.67 VAT), 12 months' Vehicle Excise Duty and new vehicle first registration fee of £55.00. Excludes fuel and insurance.

<b>KEY OPTIONS</b>		Total inc. VAT
Cooking good:	Brilliant paint	£285
<b>•</b> • • •	Metallic / pearlescent paint	£605
	Two-coat premium paint	£655
	Tri-coat premium paint	£875
	20-inch five twin-spoke alloy wheels	£880
Sitting	Winter Pack Two	£400
comfortably:	Heated steering wheel / heated windscreen	2400
Driving	Driving Assistance Pack Two	£570
assistance:	Automatic cruise control / automatic brake intervention	2570
uconotanicon	Driving Assistance Pack Four	
	Lane change assist with side blind spot alert / rear-view camera /	£650
	rear cross traffic alert	
	Head-up display	£290
Reacticality:	17-inch steel emergency spare wheel (in lieu of emergency tyre	£110
	inflation kit)	2110
	Wireless charger for mobile devices	£160
	FlexOrganiser <sup>®</sup> Pack (Sports Tourer models)	£120
	Power tailgate (Sports Tourer models)	£680
	Towing Pack	£685

For details of these and other options please see Features / Options pages.



### **FEATURES**

### Infotainment:

- Multimedia Navi Pro system
- Fully integrated European sat nav system
- 8-inch colour touchscreen
- AM/FM/DAB digital radio
- Bluetooth® audio streaming
- Bluetooth® mobile phone portal
- Apple CarPlay<sup>™</sup> / Android Auto<sup>™</sup>
- USB audio connection
- · Seven speakers (five front, two rear)
- Bose® premium sound system (2.0 (210PS) BiTurbo D 4X4 models only)
- Interior convenience / styling:
- Leather seat facings
- Dual-zone electronic climate control
- · Leather-covered steering wheel
- Heated front seats
- 16-way adjustable driver's seat
- · Multi-function trip computer
- Cruise control with speed limiter
- Front centre armrest
- Steering wheel audio / phone / cruise controls
- 8-inch colour information display
- Twin rear USB sockets

- Exterior convenience / styling:
- 17-inch alloy wheels (1.6 diesel manual models)
- 18-inch alloy wheels (excluding 1.6 diesel manual, 1.6 (200PS) Turbo and 2.0 (210PS) BiTurbo D 4X4 models)
- 20-inch alloy wheels (1.6 (200PS) Turbo and 2.0 (210PS) BiTurbo D 4X4 models)
- IntelliLux LED® matrix headlights
- · Rain-sensitive windscreen wipers
- · Automatic lighting control with tunnel detection
- Front fog lights
- Dark-tinted rear windows
- · Front and rear parking sensors
- Silver-effect roof rails (Sports Tourer models)

### Safety / security:

- Driving Assistance Pack One
- Front camera system
- Forward collision alert with automatic city emergency braking
- Following distance indicator
- Lane departure warning with lane assist
- Traffic sign recognition
- Electronic Stability Programme (ESP)
- Anti-lock Braking System (ABS)
- Six airbags
- · Hill start assist
- · ISOFIX child seat mounting points, outer rear seats
- Tyre pressure monitoring system
- Security alarm system (Thatcham approved, T1)
- COMPANY CAR INFORMATION P11D price starting at £25,055 From 26% tax band\* From £109 monthly BiK tax\* CO<sub>2</sub> emissions from 116g/km Please see www.vauxhall.co.uk/fleet for details.

### **INSIGNIA GSi NAV**

	Grand Sport		Sports	Sports Tourer	
	OTR RRP	CO <sub>2</sub> (g/km)	OTR RRP	CO <sub>2</sub> (g/km)	
GSI NAV – ON-THE-ROAD PRICES					
Diesel 2.0 (210PS) BiTurbo D 4X4 auto BlueInjection	£36,965	187	£38,465	188	

Please note: On-the-road recommended retail prices (RRP) include VAT at 20%, number plates and delivery to Retailer of £700.00 (inc. £116.67 VAT), 12 months' Vehicle Excise Duty and new vehicle first registration fee of £55.00. Excludes fuel and insurance.

<b>KEY OPTIONS</b>		Total inc. VAT
E Looking good:	Lava Red brilliant paint	£285
•	Metallic / pearlescent paint	£605
	Tri-coat premium paint	£875
Sitting	Winter Pack Three	£150
comfortably:	Heated windscreen	£150
Driving	Driving Assistance Pack Two	£570
assistance:	Automatic cruise control / automatic brake intervention	£370
Practicality:	Wireless charger for mobile devices	£160

For details of these and other options please see Features / Options pages.

### **FEATURES**

### Infotainment:

- Multimedia Navi Pro system
- Fully integrated European sat nav system
- 8-inch colour touchscreen
- AM/FM/DAB digital radio
- Bluetooth® audio streaming
- Bluetooth® mobile phone portal
- Apple CarPlay<sup>™</sup> / Android Auto<sup>™</sup>
- USB audio connection
- · Bose® premium sound system

### Interior convenience / styling:

- · Perforated leather seat facings
- · Ergonomic AGR active front seats
- Dual-zone electronic climate control
- · Heated, flat-bottom leather-covered VX-Line steering wheel
- Heated front and outer rear seats

- Steering wheel audio / phone / cruise controls
- 8-inch colour information display
- Twin rear USB sockets
- FlexOrganiser<sup>®</sup> Pack (Sports Tourer models)

### Exterior convenience / styling:

- 20-inch alloy wheels
- · GSi front and rear bumpers
- GSi side sills
  - GSi rear spoiler (Grand Sport models)
  - Visible exhaust tailpipes
  - IntelliLux LED<sup>®</sup> matrix headlights
  - · FlexRide with Competition mode
  - Sports chassis
  - Rain-sensitive windscreen wipers
  - · Automatic lighting control with tunnel detection
  - Dark-tinted rear windows
  - · Front and rear parking sensors
  - Silver-effect roof rails (Sports Tourer models)

### Safety / security:

- Driving Assistance Pack One
- Front camera system
- Forward collision alert with automatic city emergency braking
- Following distance indicator
- Lane departure warning with lane assist
- Traffic sign recognition
- Electronic Stability Programme (ESP)
- Anti-lock Braking System (ABS)
- Six airbags
- · Hill start assist
- Tyre pressure monitoring system
- Keyless entry and start
- Security alarm system (Thatcham approved, T1)
- COMPANY CAR INFORMATION P11D price starting at £35,670 From 37% tax band\* From £220 monthly BiK tax\* CO<sub>2</sub> emissions from 187g/km Please see www.vauxhall.co.uk/fleet for details.



- · Cruise control with speed limiter
- Front centre armrest
- Multi-function trip computer

### Head-up display

### **INSIGNIA COUNTRY TOURER**

		Counti	ry Tourer
		OTR RRP	CO <sub>2</sub> (g/km)
COU	NTRY TOURER – ON-THE-ROAD PRICES		
Diesel	2.0 (170PS) Turbo D BlueInjection	£26,500	150
	2.0 (170PS) Turbo D auto BlueInjection	£28,415	151
	2.0 (170PS) Turbo D 4X4 BlueInjection	£27,815	164
	2.0 (210PS) BiTurbo D 4X4 auto BlueInjection	£29,425	188

Please note: On-the-road recommended retail prices (RRP) include VAT at 20%, number plates and delivery to Retailer of £700.00 (inc. £116.67 VAT), 12 months' Vehicle Excise Duty and new vehicle first registration fee of £55.00. Excludes fuel and insurance.

<b>KEY OPTIONS</b>		Total inc. VAT
Looking good:	Brilliant paint	£285
<b>•</b> • • •	Metallic / pearlescent paint	£605
	Two-coat premium paint	£655
	Tri-coat premium paint	£875
Sitting	Leather-covered ergonomic active front seats	£1155
comfortably:	Winter Pack One Heated front seats / heated steering wheel / heated windscreen	£660
Driving assistance:	Driving Assistance Pack Two Automatic cruise control / automatic brake intervention	£570
	Driving Assistance Pack Four Advanced park assist / lane change assist with side blind spot alert / rear-view camera / rear cross traffic alert	£650
	Head-up display	£290
	IntelliLux LED <sup>®</sup> matrix headlights	£1295
Practicality:	17-inch steel emergency spare wheel (in lieu of emergency tyre inflation kit)	£110
	Wireless charger for mobile devices	£160
	FlexOrganiser <sup>®</sup> Pack	£120
	Power tailgate	£680
	Towing Pack	£685

For details of these and other options please see Features / Options pages.



### **FEATURES**

#### Infotainment:

- Multimedia Navi Pro system
- Fully integrated European sat nav system
- 8-inch colour touchscreen
- AM/FM/DAB digital radio
- Bluetooth® audio streaming
- Bluetooth<sup>®</sup> mobile phone portal
- Apple CarPlay™ / Android Auto™
- USB audio connection
- Seven speakers (five front, two rear)
- Bose<sup>®</sup> premium sound system (2.0 (210PS) BiTurbo D 4X4 models)

### Interior convenience / styling:

- Dual-zone electronic climate control
- · Leather-covered steering wheel
- 16-way adjustable driver's seat
- Multi-function trip computer
- Cruise control with speed limiter
- Front centre armrest
- Steering wheel audio / phone / cruise controls
- 4.2-inch colour information display
- Twin rear USB sockets

### Exterior convenience / styling:

- 18-inch alloy wheels
- Anthracite wheel arch and side sill extensions
- Front and rear bumpers incorporating silver-effect skid plates
- FlexRide
- Rain-sensitive windscreen wipers
- · Automatic lighting control with tunnel detection
- Front fog lights
- Dark-tinted rear windows
- · Electrically adjustable / heated door mirrors
- Front and rear parking sensors
- Silver-effect roof rails

#### Safety / security:

- Driving Assistance Pack One
- Front camera system
- Forward collision alert with automatic city emergency braking
- Following distance indicator
- Lane departure warning with lane assist
- Traffic sign recognition
- Electronic Stability Programme (ESP)
- Anti-lock Braking System (ABS)
- Six airbags
- · Hill start assist
- ISOFIX child seat mounting points, outer rear seats
- Tyre pressure monitoring system
- Security alarm system (Thatcham approved, T1)
- COMPANY CAR INFORMATION
   P11D price starting at £25,930
   From 35% tax band\*
   From £152 monthly BiK tax\*
   CO<sub>2</sub> emissions from 150g/km

### **INSIGNIA** PRICES

Model Grand Sport	Price (£)	VAT (£)	Total (£)	On-the-road RRP (£)	CO₂ (g/km)
DESIGN					
1.5 (140PS) Turbo	15308.33	3061.67	18370.00	19290.00	129
1.5 (165PS) Turbo	15558.33	3111.67	18670.00	19590.00	129
1.5 (165PS) Turbo auto	16891.66	3378.34	20270.00	21230.00	138
Diesel					
1.6 (110PS) Turbo D ecoTEC BlueInjection*	15608.33	3121.67	18730.00	19690.00	116
1.6 (136PS) Turbo D BlueInjection*	16025.00	3205.00	19230.00	20190.00	121
1.6 (136PS) Turbo D auto BlueInjection*	17358.33	3471.67	20830.00	22100.00	137
DESIGN NAV					
1.5 (140PS) Turbo	15970.83	3194.17	19165.00	20085.00	129
1.5 (165PS) Turbo	16220.83	3244.17	19465.00	20385.00	129
1.5 (165PS) Turbo auto	17554.16	3510.84	21065.00	22025.00	138
Diesel					
1.6 (110PS) Turbo D ecoTEC BlueInjection*	16270.83	3254.17	19525.00	20485.00	116
1.6 (136PS) Turbo D BlueInjection*	16687.50	3337.50	20025.00	20985.00	121
1.6 (136PS) Turbo D auto BlueInjection*	18020.83	3604.17	21625.00	22895.00	137
SRi					
1.5 (165PS) Turbo	17612.50	3522.50	21135.00	22055.00	129
1.5 (165PS) Turbo auto	18945.83	3789.17	22735.00	23695.00	138
Diesel					
1.6 (110PS) Turbo D ecoTEC BlueInjection*	17662.50	3532.50	21195.00	22155.00	116
1.6 (136PS) Turbo D BlueInjection*	18079.16	3615.84	21695.00	22655.00	121
1.6 (136PS) Turbo D auto BlueInjection*	19412.50	3882.50	23295.00	24565.00	137
2.0 (170PS) Turbo D BlueInjection*	18745.83	3749.17	22495.00	23765.00	141
2.0 (170PS) Turbo D auto BlueInjection*	20079.16	4015.84	24095.00	25365.00	146
SRi NAV					
1.5 (165PS) Turbo	18275.00	3655.00	21930.00	22850.00	129
1.5 (165PS) Turbo auto	19608.33	3921.67	23530.00	24490.00	138
Diesel					
1.6 (110PS) Turbo D ecoTEC BlueInjection*	18325.00	3665.00	21990.00	22950.00	116
1.6 (136PS) Turbo D BlueInjection*	18741.66	3748.34	22490.00	23450.00	121
1.6 (136PS) Turbo D auto BlueInjection*	20075.00	4015.00	24090.00	25360.00	137
2.0 (170PS) Turbo D BlueInjection*	19408.33	3881.67	23290.00	24560.00	141
2.0 (170PS) Turbo D auto BlueInjection*	20741.66	4148.34	24890.00	26160.00	146

Model Grand Sport	Price (£)	VAT (£)	Total (£)	On-the-road RRP (£)	CO₂ (g/km)
SRi VX-LINE NAV					
1.5 (165PS) Turbo	19291.66	3858.34	23150.00	24070.00	129
1.5 (165PS) Turbo auto	20625.00	4125.00	24750.00	25710.00	138
1.6 (200PS) Turbo	20541.67	4108.33	24650.00	25610.00	145
1.6 (200PS) Turbo auto	22583.33	4516.67	27100.00	28370.00	153
Diesel					
1.6 (136PS) Turbo D BlueInjection*	19758.33	3951.67	23710.00	24670.00	121
1.6 (136PS) Turbo D auto BlueInjection*	21091.66	4218.34	25310.00	26580.00	137
2.0 (170PS) Turbo D BlueInjection*	20425.00	4085.00	24510.00	25780.00	141
2.0 (170PS) Turbo D auto BlueInjection*	21758.33	4351.67	26110.00	27380.00	146
TECH LINE NAV					
1.5 (165PS) Turbo	18104.16	3620.84	21725.00	22645.00	129
1.5 (165PS) Turbo auto	19437.50	3887.50	23325.00	24285.00	138
Diesel					
1.6 (110PS) Turbo D ecoTEC BlueInjection*	18154.16	3630.84	21785.00	22745.00	116
1.6 (136PS) Turbo D BlueInjection*	18570.83	3714.17	22285.00	23245.00	121
1.6 (136PS) Turbo D auto BlueInjection*	19904.16	3980.84	23885.00	25155.00	137
2.0 (170PS) Turbo D BlueInjection*	19237.50	3847.50	23085.00	24355.00	141
2.0 (170PS) Turbo D auto BlueInjection*	20570.83	4114.17	24685.00	25955.00	146
ELITE NAV					
1.5 (165PS) Turbo	20295.83	4059.17	24355.00	25275.00	129
1.5 (165PS) Turbo auto	21629.16	4325.84	25955.00	26915.00	138
1.6 (200PS) Turbo	21545.83	4309.17	25855.00	26815.00	145
1.6 (200PS) Turbo auto	23587.50	4717.50	28305.00	29575.00	153
Diesel					
1.6 (110PS) Turbo D ecoTEC BlueInjection*	20345.83	4069.17	24415.00	25375.00	116
1.6 (136PS) Turbo D BlueInjection*	20762.50	4152.50	24915.00	25875.00	121
1.6 (136PS) Turbo D auto BlueInjection*	22095.83	4419.17	26515.00	27785.00	137
2.0 (170PS) Turbo D BlueInjection*	21429.16	4285.84	25715.00		141
2.0 (170PS) Turbo D auto BlueInjection*	22762.50	4552.50	27315.00		146
2.0 (210PS) BiTurbo D 4X4 auto BlueInjection*	23262.50	4652.50	27915.00	29910.00	184
GSi NAV					
Diesel					
2.0 (210PS) BiTurbo D 4X4 auto BlueInjection*	29141.67	5828.33	34970.00	36965.00	187

Please note: On-the-road recommended retail prices (RRP) include number plates and delivery to Retailer of £700.00 (inc. £116.67 VAT) 12 months' Vehicle Excise Duty and new vehicle first registration fee of £55.00. Excludes fuel and insurance.

\* = Please note: Vehicles with BlueInjection technology will need regular AdBlue® top-ups also between servicing requirements. An indicator integrated into the on-board computer will warn you when you need to top up. More information under www.vauxhall.co.uk/discover-vauxhall/technology/adblue.html

In accordance with regulations R (EC) No. 715/2007 and R (EC) No. 692/2008 (in the versions respectively applicable).

### **INSIGNIA** PRICES

Model Sports Tourer	Price (£)	VAT (£)	Total (£)	On-the-road RRP (£)	CO <sub>2</sub> (g/km)	Model Sports Tourer
DESIGN						SRI VX-LINE NAV
1.5 (140PS) Turbo	16575.00	3315.00	19890.00	20850.00	131	1.5 (165PS) Turbo
1.5 (165PS) Turbo	16825.00	3365.00	20190.00	21150.00	131	1.5 (165PS) Turbo auto
1.5 (165PS) Turbo auto	18158.33	3631.67	21790.00	22750.00	144	1.6 (200PS) Turbo
Diesel						1.6 (200PS) Turbo auto
1.6 (110PS) Turbo D ecoTEC BlueInjection*	16858.33	3371.67	20230.00	21190.00	121	Diesel
1.6 (136PS) Turbo D BlueInjection*	17275.00	3455.00	20730.00	21690.00	125	1.6 (136PS) Turbo D BlueInjection*
1.6 (136PS) Turbo D auto BlueInjection*	18608.33	3721.67	22330.00	23600.00	139	1.6 (136PS) Turbo D auto BlueInjection*
2.0 (170PS) Turbo D BlueInjection*	17941.66	3588.34	21530.00	22800.00	145	2.0 (170PS) Turbo D BlueInjection*
2.0 (170PS) Turbo D auto BlueInjection*	19275.00	3855.00	23130.00	24400.00	148	2.0 (170PS) Turbo D auto BlueInjection*
DESIGN NAV						TECH LINE NAV
1.5 (140PS) Turbo	17237.50	3447.50	20685.00	21645.00	131	1.5 (165PS) Turbo
1.5 (165PS) Turbo	17487.50	3497.50	20985.00	21945.00	131	1.5 (165PS) Turbo auto
1.5 (165PS) Turbo auto	18820.83	3764.17	22585.00	23545.00	144	Diesel
Diesel						1.6 (110PS) Turbo D ecoTEC BlueInjection*
1.6 (110PS) Turbo D ecoTEC BlueInjection*	17520.83	3504.17	21025.00	21985.00	121	1.6 (136PS) Turbo D BlueInjection*
1.6 (136PS) Turbo D BlueInjection*	17937.50	3587.50	21525.00	22485.00	125	1.6 (136PS) Turbo D auto BlueInjection*
1.6 (136PS) Turbo D auto BlueInjection*	19270.83	3854.17	23125.00	24395.00	139	2.0 (170PS) Turbo D BlueInjection*
2.0 (170PS) Turbo D BlueInjection*	18604.16	3720.84	22325.00	23595.00	145	2.0 (170PS) Turbo D auto BlueInjection*
2.0 (170PS) Turbo D auto BlueInjection*	19937.50	3987.50	23925.00	25195.00	148	ELITE NAV
SRi						1.5 (165PS) Turbo
1.5 (165PS) Turbo	18879.16	3775.84	22655.00	23615.00	131	1.5 (165PS) Turbo auto
1.5 (165PS) Turbo auto	20212.50	4042.50	24255.00	25215.00	144	1.6 (200PS) Turbo
Diesel						1.6 (200PS) Turbo auto
1.6 (110PS) Turbo D ecoTEC BlueInjection*	18912.50	3782.50	22695.00	23655.00	121	Diesel
1.6 (136PS) Turbo D BlueInjection*	19329.16	3865.84	23195.00	24155.00	125	1.6 (110PS) Turbo D ecoTEC BlueInjection*
1.6 (136PS) Turbo D auto BlueInjection*	20662.50	4132.50	24795.00	26065.00	139	1.6 (136PS) Turbo D BlueInjection*
2.0 (170PS) Turbo D BlueInjection*	19995.83	3999.17	23995.00	25265.00	145	1.6 (136PS) Turbo D auto BlueInjection*
2.0 (170PS) Turbo D auto BlueInjection*	21329.16	4265.84	25595.00	26865.00	148	2.0 (170PS) Turbo D BlueInjection*
SRi NAV						2.0 (170PS) Turbo D auto BlueInjection*
1.5 (165PS) Turbo	19541.66	3908.34	23450.00	24410.00	131	2.0 (210PS) BiTurbo D 4X4 auto BlueInjection
1.5 (165PS) Turbo auto	20875.00	4175.00	25050.00	26010.00	144	GSi NAV
Diesel						Diesel
1.6 (110PS) Turbo D ecoTEC BlueInjection*	19575.00	3915.00	23490.00	24450.00	121	2.0 (210PS) BiTurbo D 4X4 auto BlueInjection
1.6 (136PS) Turbo D BlueInjection*	19991.67	3998.33	23990.00	24950.00	125	Places note: On the read recommended retail relies (PD
1.6 (136PS) Turbo D auto BlueInjection*	21325.00	4265.00	25590.00	26860.00	139	Please note: On-the-road recommended retail prices (RR VAT) 12 months' Vehicle Excise Duty and new vehicle first
2.0 (170PS) Turbo D BlueInjection*	20658.33	4131.67	24790.00	26060.00	145	* = Please note: Vehicles with BlueInjection technology wil
2.0 (170PS) Turbo D auto BlueInjection*						

lodel sports Tourer	Price (£)	VAT (£)	Total (£)	On-the-road RRP (£)	CO <sub>2</sub> (g/km)
Ri VX-LINE NAV					
.5 (165PS) Turbo	20558.33	4111.67	24670.00	25630.00	131
.5 (165PS) Turbo auto	21891.66	4378.34	26270.00	27230.00	144
.6 (200PS) Turbo	21808.33	4361.67	26170.00	27440.00	151
.6 (200PS) Turbo auto	23850.00	4770.00	28620.00	29890.00	154
Diesel					
.6 (136PS) Turbo D BlueInjection*	21008.33	4201.67	25210.00	26170.00	125
.6 (136PS) Turbo D auto BlueInjection*	22341.66	4468.34	26810.00	28080.00	139
.0 (170PS) Turbo D BlueInjection*	21675.00	4335.00	26010.00	27280.00	145
.0 (170PS) Turbo D auto BlueInjection*	23008.33	4601.67	27610.00	28880.00	148
ECH LINE NAV					
.5 (165PS) Turbo	19370.83	3874.17	23245.00	24205.00	131
.5 (165PS) Turbo auto	20704.16	4140.84	24845.00	25805.00	144
Diesel					
.6 (110PS) Turbo D ecoTEC BlueInjection*	19404.16	3880.84	23285.00	24245.00	121
.6 (136PS) Turbo D BlueInjection*	19820.83	3964.17	23785.00	24745.00	125
.6 (136PS) Turbo D auto BlueInjection*	21154.16	4230.84	25385.00	26655.00	139
.0 (170PS) Turbo D BlueInjection*	20487.50	4097.50	24585.00	25855.00	145
.0 (170PS) Turbo D auto BlueInjection*	21820.83	4364.17	26185.00	27455.00	148
.5 (165PS) Turbo	21562.50	4312.50	25875.00	26835.00	131
.5 (165PS) Turbo auto	22895.83	4579.17	27475.00	28435.00	144
.6 (200PS) Turbo	22812.50	4562.50	27375.00	28645.00	151
.6 (200PS) Turbo auto	24854.17	4970.83	29825.00	31095.00	154
Diesel					
.6 (110PS) Turbo D ecoTEC BlueInjection*	21595.83	4319.17	25915.00	26875.00	121
.6 (136PS) Turbo D BlueInjection*	22012.50	4402.50	26415.00	27375.00	125
.6 (136PS) Turbo D auto BlueInjection*	23345.83	4669.17	28015.00	29285.00	139
.0 (170PS) Turbo D BlueInjection*	22679.16	4535.84	27215.00	28485.00	145
.0 (170PS) Turbo D auto BlueInjection*	24012.50	4802.50	28815.00	30085.00	148
.0 (210PS) BiTurbo D 4X4 auto BlueInjection*	24512.50	4902.50	29415.00	31410.00	187
Si NAV					
liesel					
.0 (210PS) BiTurbo D 4X4 auto BlueInjection*	30391.67	6078.33	36470.00	38465.00	188
lease note: On-the-road recommended retail prices (RRP) i	nclude number	plates and de	livery to Retai	iler of £700.00 (inc.	£116.67

Please note: On-the-road recommended retail prices (RRP) include number plates and delivery to Retailer of £700.00 (inc. £116.67 /AT) 12 months' Vehicle Excise Duty and new vehicle first registration fee of £55.00. Excludes fuel and insurance.

\* = Please note: Vehicles with BlueInjection technology will need regular AdBlue® top-ups also between servicing requirements. An indicator integrated into the on-board computer will warn you when you need to top up. More information under www.vauxhall.co.uk/discover-vauxhall/technology/adblue.html

In accordance with regulations R (EC) No. 715/2007 and R (EC) No. 692/2008 (in the versions respectively applicable).

### **INSIGNIA** PRICES

Model Country Tourer	Price (£)	VAT (£)	Total (£)	On-the-road RRP (£)	CO <sub>2</sub> (g/km)
COUNTRY TOURER					
Diesel					
2.0 (170PS) Turbo D BlueInjection*	21025.00	4205.00	25230.00	26500.00	150
2.0 (170PS) Turbo D auto BlueInjection*	22358.33	4471.67	26830.00	28415.00	151
2.0 (170PS) Turbo D 4X4 BlueInjection*	21858.33	4371.67	26230.00	27815.00	164
2.0 (210PS) BiTurbo D 4X4 auto BlueInjection*	22858.33	4571.67	27430.00	29425.00	188

Please note: On-the-road recommended retail prices (RRP) include number plates and delivery to Retailer of £700.00 (inc. £116.67 VAT) 12 months' Vehicle Excise Duty and new vehicle first registration fee of £55.00. Excludes fuel and insurance.

\* = Please note: Vehicles with BlueInjection technology will need regular AdBlue® top-ups also between servicing requirements.

An indicator integrated into the on-board computer will warn you when you need to top up. More information under

www.vauxhall.co.uk/discover-vauxhall/technology/adblue.html

In accordance with regulations R (EC) No. 715/2007 and R (EC) No. 692/2008 (in the versions respectively applicable).

### SAFETY

#### Driver / passenger airbags

• Driver's airbag • Front passenger's airbag • Two front seat side-impact airbags • Full-size curtain airbags for driver and front and outer rear seat passengers

#### Seating

• Height-adjustable front seat head restraints (excluding GSi Nav models) • Three height adjustable rear seat head restraints • Anti-submarining ramps in front seats – *Prevents occupants sliding underneath the lap belt during a collision.* 

### Seatbelts

- Two front and three rear inertia-reel lap and diagonal seatbelts Front and outer rear seatbelt pretensioner system Pretensioners tighten the seatbelt in the event of an accident limiting forward movement.
- Front and outer rear seatbelt force limiters Reduces potential upper body injuries during a frontal impact.
- Front 'seatbelt unfastened' audible warning and warning light

### Child safety

• Deactivation switch for front passenger's front and side-impact airbags – *Permits the safe use of a child seat in the front passenger seat.* • ISOFIX child seat mountings incorporating top tether anchor points located on outer rear seats (does not include child seat) – *Allows ISOFIX child safety seats to be securely fixed into the car. The ISOFIX mounting system reduces forward movement in an accident and makes the child seat easier to install. • Child-proof locks on rear doors* 

### Driver / passenger safety

• Energy-absorbing steering column • Pedal release system – Reduces potential injury to the driver's legs and feet during a severe frontal impact. • Laminated windscreen • Side-impact protection beams • Reinforced passenger safety cell • Deformation zones front and rear • Burst-proof door locks and anti-jam door design

### Pedestrian safety

• Active bonnet / headlight / wiper structure – Designed to reduce pedestrian head and upper body injuries. The active bonnet travels backwards and upwards to help prevent impact between pedestrian's head and underbonnet components.

• Upper and lower bumper design – Reduces upper and lower leg injuries.

### Stability

### Electronic Stability Programme (ESP):

- Works in conjunction with the vehicle's electronic braking and engine systems to keep the car stable in many different situations. ESP monitors many different inputs to determine when the car starts

to lose traction, it can then immediately respond by varying the brake pressure between up to three wheels and adjust the engine output to help correct the loss of traction

and improve stability.

### Additional ESP features:

• Traction control • Cornering brake control • Straight line stability control • Rollover mitigation • Drag torque control – Maintain stability on slippery roads when lifting off the accelerator or changing gear.



### Anti-lock Braking System (ABS):

- Prevents the vehicle's wheels from locking up under heavy braking by momentarily reducing brake pressure at the appropriate wheel, ensuring that you can maintain control of the steering.

#### Additional braking features:

The same electronic systems used in the ABS and ESP also deliver exceptional braking performance.
 Emergency brake assist – When emergency braking is detected the vehicle automatically applies the maximum possible braking assistance.
 Fading brake support – Compensates for the effects of brake fade
 Electronic brakeforce distribution – Automatically apportions the optimum braking force to each wheel.
 Adaptive brake lights – Automatically warns other road users of heavy braking.

Hill start assist – Briefly maintains rear brake pressure to stop the vehicle rolling back on an incline.
Hazard warning lights

### Tyre pressure

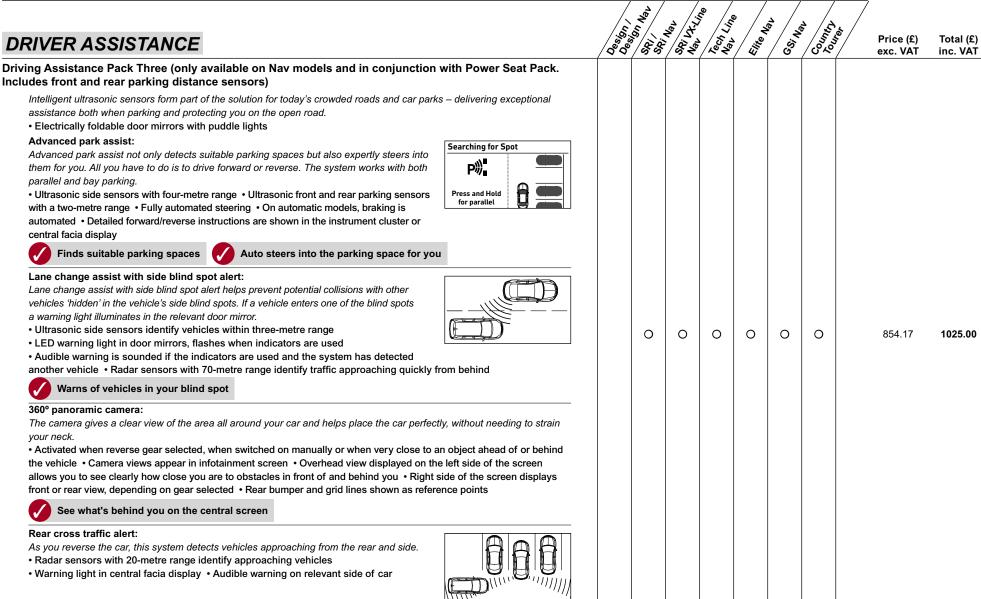
Tyre pressure monitoring system

DRIVER ASSISTANCE	Design Design	SRI Nav SRI SRI	201 Ven 201 Ven Mai Ven	Tech Ling	Ellie M	Ten. SS, W	Country Country	Price (£) exc. VAT	Total (£) inc. VAT
Electric parking brake     • Centre console switch in lieu of handbrake lever • Premium centre console featuring adjustable armrest	•	•	•	•	•	•	•		
Steering  • Speed-sensitive electrically assisted power steering	•	•	•	•	•	•	•		
Cruise control with speed limiter Cruise control enables you to maintain a constant speed – making it ideal for economical motorway driving. The speed limiter function can be set to ensure that you do not exceed the speed limit and can be easily overridden if required. • Steering wheel mounted controls	•	•	•	•	•	•	•		
FlexRide (available at extra cost on 2.0 (170PS) Turbo D, standard 1.6 (200PS) Turbo auto and 2.0 (210PS) BiTurbo D 4X4 models) Enables the driver to choose from three distinct driving modes – Normal (default setting), Sport or Tour. • Facia mounted Sport and Tour switches • GSi models include a unique Competition mode	0	0	0	0	0	•	•	708.33	850.00

• = Standard equipment. O = Optional at extra cost.

DRIVER ASSISTANCE	Design Design	50; Nav 50; Nav 50;	30; VAN 30; VYC, : Mai, VYC, :	Pech Line	Ellie A.	GSi N.	Country Country	Price (£) exc. VAT	Total (£) inc. VAT
<ul> <li>Driving Assistance Pack One A wide range of class-leading driver assistance and safety features are controlled by the front camera system Forward collision alert with automatic city emergency braking: In certain circumstances and at speeds above 5mph warns when approaching another vehicle too quickly. At speeds above 5mph and up to 50mph the system provides additional braking support to help the driver brake more quickly and effectively in an emergency situation. On dry roads at speeds above 5mph and up to 25mph the vehicle can brake to a full stop. At speeds above 25mph and up to 25mph the vehicle can brake to a full stop. At speeds above 25mph and up to 50mph, if no avoiding action is taken by the driver, the system automatically slows the vehicle with emergency braking. • Visual warnings – red LEDs projected onto windscreen and visual warning shown in the instrument cluster. • Audible warning • Additional braking support • Low speed collision mitigation braking • Visual warning • additional braking support • Low speed collision mitigation braking • Visual warning is a not potential accidents Marns you of potential accidents Indicates how many seconds you are behind the vehicle in front – helping you maintain a safe distance. • Timings are shown in the driver information display Werning light in the instrument cluster if the gap to the vehicle ahead is below that set by the driver Keeps a safe distance In departure warning with lane assist: If the driver has not actively steered or signalled, the lane departure warning system warns when the car moves outside of lane markings at speeds above 35mph. The lane assist function additionally provides gentle steering correction to help drivers keep in their lane if no active inputs are made. • Warning light in the instrument cluster • Audible warning • Steering wheel 'nudge'</li></ul>	•	•	•	•	•	•	•		
warning • Facia on / off switch Keeps you in lane									
Driving Assistance Pack Two – Automatic cruise control incorporating automatic brake intervention (not available on 1.6 (110/136) Turbo D models) Automatic cruise control adjusts the vehicle's speed to maintain a time distance to the preceding vehicle, up to the speed that you have set. On models with automatic transmission the 'Stop and Go' function will bring the vehicle to a complete stop and then set off again as the traffic ahead moves away. Automatic brake intervention is active at all speeds above walking pace (2.5mph).		0	0	0	0	0	0	475.00	570.00
Front and rear parking distance sensors (not available with Driving Assistance Pack Three or Four) • Audible warning • Distance warning graphic shown in driver information display C Easier parking	0	•	•	•	•	•	•	383.33	460.00

• = Standard equipment. O = Optional at extra cost.



DRIVER ASSISTANCE	Design	SRI Nav	20: VAL 20: VAL	Tech Line	Ellie A	GS; M.	Country Country Dourer	Price (£) exc. VAT	Total (£) inc. VAT
<ul> <li>Driving Assistance Pack Four (only available on Nav models. Design Nav models require optional Sight and Light Pack. Includes front and rear parking distance sensors. Not available with optional power driver's seat)</li> <li>Intelligent ultrasonic sensors form part of the solution for today's crowded roads and car parks – delivering exceptional assistance both when parking and protecting you on the open road.</li> <li>Electrically foldable door mirrors with puddle lights</li> <li>Lane change assist with side blind spot alert:</li> <li>Lane change assist with side blind spot alert helps prevent potential collisions with other vehicles 'hidden' in the vehicle's side blind spots. If a vehicle enters one of the blind spots a warning light illuminates in the relevant door mirror.</li> <li>Ultrasonic side sensors identify vehicles within three-metre range</li> <li>LED warning light in door mirrors, flashes when indicators are used</li> <li>Audible warning is sounded if the indicators are used and the system has detected another vehicle • Radar sensors with 70-metre range identify traffic approaching quickly from behind</li> <li>Warns of vehicles in your blind spot</li> </ul>	0	0	0	0	0		0	541.67	650.00
<ul> <li>Wants of ventices in your blind spot</li> <li>Rear-view camera</li> <li>The rear-view camera gives a clear view of the area behind your car and helps place the car perfectly, without needing to strain your neck.</li> <li>Activated when reverse gear selected • Camera view appears in infotainment screen</li> <li>Rear bumper and grid lines shown as reference points</li> <li>See what's behind you on the central screen</li> <li>Rear cross traffic alert:</li> <li>As you reverse the car, this system detects vehicles approaching from the rear and side.</li> <li>Radar sensors with 20-metre range identify approaching vehicles</li> <li>Warning light in central facia display • Audible warning on relevant side of car</li> </ul>									

• = Standard equipment. O = Optional at extra cost.

SECURITY	Design	SRi Nau SRi	SQ: VAL	Tech Lin	Elite	CS: N	Country Country Country	Price (£) exc. VAT	Total (£) inc. VAT
<ul> <li>Standard security features</li> <li>Electronically protected audio equipment</li> <li>Engine deadlock immobiliser</li> <li>Visible Vehicle Identification Number (VIN)</li> <li>Locking wheel bolts for alloy wheels</li> <li>Freewheeling door locks</li> </ul>	•	•	•	•	•	•	•		
• Operates on doors, tailgate and fuel filler flap • Deadlocking • Central locking activation switch on driver's door	•	•	•	•	•	•	•		
Keyless entry with two transmitter fobs	0	0	0	0	0	•	0	250.00	300.00
Remote control ultrasonic security alarm system <ul> <li>Remote control (operates in conjunction with central locking)</li> <li>Ultrasonic interior sensors</li> <li>Thatcham approved (T1)</li> </ul>	•	•	•	•	•	•	•		
Keyless start with engine start/stop button	•	•	•	•	•	•			
DRIVER INFORMATION									
Instrumentation • Speedometer • Rev counter • Digital fuel gauge with low fuel level warning light • Digital water temperature gauge with warning light • Shift-up/down indication light – Indicates when to change gear for optimum fuel economy.	•	•	•	•	•	•	•		
Driver information display (centrally located in instrument cluster) Displays: • Trip computer data • Total mileage • Service-due indicator • Oil life • Tyre pressure monitoring system	•	•	•	•	•	•	•		
3.5-inch monochrome display (non-Nav models)									
• 4.2-inch colour display (Nav models)									
<ul> <li>8-inch colour display incorporating speedometer and supplementary audio, phone and navigation information (only available on Nav models)</li> </ul>		0	0	0	•	•	0	345.83	415.00
<ul> <li>Head-up display (only available on Nav models, in conjunction with 8-inch colour display)</li> <li>Projects key information onto the windscreen so that the driver's eyes remain on the road at all times.</li> <li>The display is adjustable for height and brightness.</li> <li>Displays: •Navigation directions • Audio and phone information • Speedometer • Rev counter</li> <li>• Selected gear and gear shift indicator • Set speed of cruise control and speed limiter • Forward collision alert</li> <li>• Following distance indicator gap adjustment • Lane assist and lane departure warning • Pedestrian alert</li> <li><i>Please note: The red LEDs of the forward collision alert system are replaced by a warning symbol</i></li> </ul>		0	0	0	0	•	0	241.67	290.00
Multi-function trip computer (displayed on driver information display) • Trip mileage • Vehicle range based on remaining fuel • Average speed • Average fuel economy • Instantaneous fuel economy • Driving time	•	•	•	•	•	•	•		
Central facia display (format dependent on infotainment unit) • Audio information • Digital clock with automatic RDS time adjustment • Outside air temperature with ice warning function • Additional features dependent on infotainment unit (see infotainment for details)	n •	•	•	•	•	•	•		

• = Standard equipment. O = Optional at extra cost.

		Mar	چ د	ine 'i	e. /	2	> />	7	
Steering wheel: • Three-spoke design • Leather-covered • Satin chrome-effect bezel         Facia and door trim: • Black facia • Black door panels with black Atlantis cloth inserts         • Metallic silver Raute trim inserts • Chrome-effect interior door handles         Headlining: • Light fabric         Interior décor         Steering wheel: • Three-spoke design • Leather-covered, perforated • Satin chrome-effect bezel         Facia and door trim: • Black facia • Silver air vent surrounds • Black door panels with black Morrocana inserts         (standard seats); black leather-effect inserts (optional AGR active seats) • Dark metallic Hexagon trim inserts         • Chrome-effect interior door handles         Pedals: • Sports, alloy-effect         Headlining: • Light fabric         VX-Line Nav interior décor         Steering wheel: • Three-spoke VX-Line design, flat bottom • Leather-covered, perforated • Electrically heated         • Satin chrome-effect bezel         Facia and door trim: • Black facia • Silver air vent surrounds • Black door panels with black Morrocana inserts         (standard seats); black leather-effect inserts (optional AGR active seats) • Dark metallic Hexagon trim inserts         • Chrome-effect interior door handles         Pedals: • Sports, alloy-effect         Headlining: • Dark fabric         Line Nav / Country Tourer interior décor         Steering wheel: • Three-spoke design • Leather-covered • Satin chrome-effect bezel	Design	Spi Nat	SP: Var SP: Var Nar, VX, I.	Tech Lin	Ellie .	GS; N	County Tourty	/ Price (£) exc. VAT	
Facia and door trim: • Black facia • Black door panels with black Atlantis cloth inserts • Metallic silver Raute trim inserts • Chrome-effect interior door handles	•								
SRi interior décor Steering wheel: • Three-spoke design • Leather-covered, perforated • Satin chrome-effect bezel Facia and door trim: • Black facia • Silver air vent surrounds • Black door panels with black Morrocana inserts (standard seats); black leather-effect inserts (optional AGR active seats) • Dark metallic Hexagon trim inserts • Chrome-effect interior door handles Pedals: • Sports, alloy-effect		•							
<ul> <li>Satin chrome-effect bezel</li> <li>Facia and door trim: Black facia Silver air vent surrounds Black door panels with black Morrocana inserts (standard seats); black leather-effect inserts (optional AGR active seats)</li> <li>Dark metallic Hexagon trim inserts</li> <li>Chrome-effect interior door handles</li> <li>Pedals: Sports, alloy-effect</li> </ul>			•						
Facia and door trim: • Black facia • Black door panels with black leather-effect inserts • Dark silver Agate trim inserts • Chrome-effect interior door handles Headlining: • Light fabric Floor mats: • Velour, front and rear (Country Tourer models only)				•			•		
Facia and door trim: • Black facia • Silver air vent surrounds • Black door panels with black leather-effect inserts • Dark silver Agate trim inserts • Chrome-effect interior door handles					•				

• = Standard equipment. O = Optional at extra cost. \* = AGR (The Campaign for Healthier Backs) is an independent centre of excellence for ergonomics, based in Germany.

INTERIOR STYLING GSi Nav interior décor Steering wheel: • Three-spoke VX-Line design, flat bottom • Leather-covered, perforated • Electrically heated • Satin chrome-effect bezel Facia and door trim: • Black facia • Silver air vent surrounds • Black door panels with black leather-effect inserts	Design	SRI Nat	\$\X	Tech Line	Ellie M.	Lean Lean Lean	Country Country Country	Price (£) exc. VAT	Total (£) inc. VAT
<ul> <li>Dark metallic Hexagon trim inserts</li> <li>Chrome-effect interior door handles</li> <li>Pedals:</li> <li>Sports, alloy-effect</li> <li>Headlining:</li> <li>Dark fabric</li> <li>Floor mats:</li> <li>Velour, front and rear</li> <li>Front door sill covers:</li> <li>Alloy-effect</li> </ul>									
VX-Line Interior Pack Steering wheel: • Three-spoke VX-Line design, flat bottom • Leather-covered, perforated • Electrically heated • Satin chrome-effect bezel • Paddle shift on automatic models Pedals: • Sports, alloy-effect Headlining: • Dark fabric		0	•	0	0	•	0	337.50	405.00

• = Standard equipment. O = Optional at extra cost.

SEATING AND COMFORT	Design) Design	SPI Var SPI Var Spi	30: Var 30: Var 43: Var	Tech Lin	Ellie II.	CSi No	Country Tourney	, Price (£) exc. VAT	Total (£) inc. VAT
Reach and rake adjustable steering	•	•		•	•	•	•		
Cloth front seats Driver's seat (eight-way adjustable): • Height • Reach • Backrest • Head restraint Front passenger's seat (six-way adjustable): • Reach • Backrest • Head restraint Seat trim: • Milano fabric seat trim inserts • Plain black fabric side bolsters	•								
Cloth front seats Ergonomic active driver's seat (16-way adjustable): • Height • Reach • Tilt • Backrest • Lumbar adjustment (four-way electrical) • Head restraint (four-way) Front passenger's seat (eight-way adjustable): • Reach • Backrest • Head restraint (four-way) Seat trim:				•			•		
Monita fabric seat trim inserts • Black Premium leather effect side bolsters  Ergonomic active front seats (AGR-approved*) Driver's seat (18-way adjustable):     • Height • Reach • Tilt • Backrest • Seat cushion extension • Lumbar adjustment (four-way electrical)     • Head restraint (four-way) Front passenger's seat (eight-way adjustable):     • Reach • Backrest • Head restraint (four-way) Please note: On Design models the driver's and front passenger's head restraints are only adjustable up and down.		•	•						
Seat trim: • Monita fabric seat trim inserts • Black Premium leather effect side bolsters									
Milano fabric seat trim inserts • Plain black fabric side bolsters (Ergonomic active driver's seat)	0							354.17	425.00
Ergonomic active front seats (AGR-approved*) Driver's and front passenger's seat (18-way adjustable): • Height • Reach • Tilt • Backrest • Seat cushion extension • Lumbar adjustment (four-way electrical) • Head restraint (four-way) • Heated front seats		0	0	0			0	962.50	1155.00
Seat trim: • Black Siena perforated leather seat trim inserts • Black Premium leather effect side bolsters					•				

• = Standard equipment. O = Optional at extra cost. \* = AGR (The Campaign for Healthier Backs) is an independent centre of excellence for ergonomics, based in Germany.

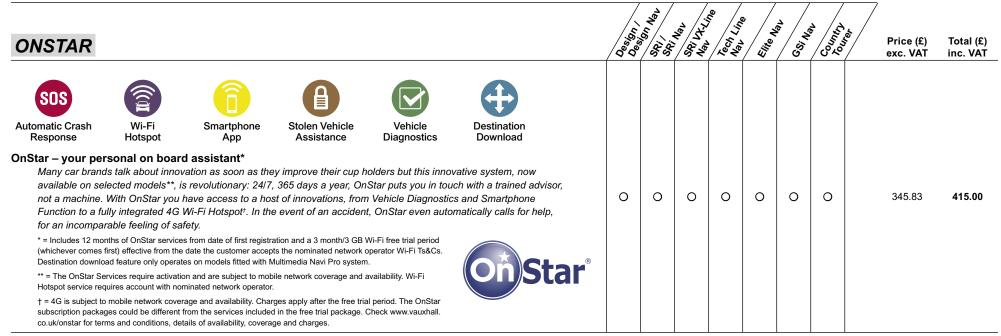
SEATING AND COMFORT	Design) Design	SRI Nau SRI Nau	88: VA3U 88: VX3U Main VX1	Tech Lin	Elite A	CS: Not	Country Tourer	Price (£) exc. VAT	Total (£) inc. VAT
Premium ergonomic active front seats (AGR-approved*)         Driver's and front passenger's seat (14-way adjustable):         • Height (electrical) • Reach (electrical) • Tilt (electrical) • Backrest (electrical) • Seat cushion extension         • Lumbar adjustment (four-way electrical) • Massage functions • Active ventilation         • Pneumatically adjustable backrest side bolsters • Driver's seat memory function, including door mirrors         • Heated front seats • Heated outer rear seats • FlexFold 40/20/40 split-folding rear seat back         Seat trim:         • Black Siena perforated leather seat trim inserts • Black Premium leather effect side bolsters						•			
Power driver's seat (only available in conjunction with leather Ergonomic active front seats. Not available with optional Driving Assistance Pack Four) The following features are electrically adjustable: • Height • Reach • Tilt • Backrest • Lumbar adjustment • Massage functions • Pneumatically adjustable backrest side bolsters • Driver's seat memory function, including door mirrors • Active ventilation for driver's and front passenger's seats • Electrically foldable door mirrors with puddle lights		0	0	0	0		0	566.67	680.00
Power driver's seat (only available on models with cloth trim. Not available with optional Driving Assistance Pack Four) The following features are electrically adjustable: • Height • Reach • Tilt • Backrest • Lumbar adjustment • Massage functions • Pneumatically adjustable backrest side bolsters • Driver's seat memory function, including door mirrors • Heated front seats • Electrically foldable door mirrors with puddle lights		0	0					425.00	510.00
Rear seating         • Three person layout • Three height-adjustable and removable head restraints • ISOFIX child seat mountings incorporating top tether anchor points located on outer rear seats (does not include child seat) – Allows ISOFIX child safety seats to be securely fixed into the car.         The ISOFIX mounting system reduces forward movement in an accident and makes the child seat easier to install.         • Child-proof locks on rear doors	•								
• 60/40 split-folding rear seat back	•								
FlexFold 40/20/40 split-folding rear seat back with one-touch release     Centre rear armrest		•	•	•	•	•			

• = Standard equipment. O = Optional at extra cost. \* = AGR (The Campaign for Healthier Backs) is an independent centre of excellence for ergonomics, based in Germany.

INFOTAINMENT	Design	SP: SP: SP: SP:	SP. LY.	Tech Lin	Elite I.	CS: 1	Country Point	Price (£) exc. VAT	Total (£) inc. VAT
Multimedia touchscreen infotainment system For use with media players, USB memory sticks, mobile phones and smartphone apps									
Onboard features: • 7-inch colour touchscreen • DAB digital radio/AM/FM stereo radio • RDS with Traffic Programme									
Media connections: • USB connection with iPod control in front centre armrest • Bluetooth® A2DP audio streaming (Advanced Audio Distribution Profile)									
Mobile phone portal: • Bluetooth <sup>®</sup> connectivity • Handsfree calls via steering wheel controls • Vehicle microphone • Phone book access – Contacts/last calls/missed calls etc. are mirrored on Multimedia display and are easily navigated using the touchscreen (features dependent on mobile phone).	•	•							
Smartphone interface: • Apple CarPlay™ • Android Auto™ – Smartphone projection that allows operations via voice command, touchscreen and buttons to control apps and music playback.									
Multimedia Navi Pro touchscreen navigation and infotainment system For use with media players, USB memory sticks, mobile phones and smartphone apps									
Onboard features: • 8-inch colour touchscreen • DAB digital radio/AM/FM stereo radio • RDS with Traffic Programme • 60 configurable favourites including contacts, addresses, playlists, radio stations and voice recognition									
Navigation features: • Satellite navigation system • 3D street level mapping • European coverage									
Media connections: <ul> <li>USB connection with iPod control in front centre armrest</li> <li>Bluetooth<sup>®</sup> A2DP audio streaming (Advanced Audio Distribution Profile)</li> </ul>									
Mobile phone portal:         • Bluetooth® connectivity       • Handsfree calls via steering wheel controls       • Vehicle microphone         • Phone book access – Contacts/last calls/missed calls etc. are mirrored on Multimedia display and are easily navigated using the touchscreen (features dependent on mobile phone).       • SMS read out and reply			•	•	•	•	•		
Smartphone interface: • Apple CarPlay™ • Android Auto™ – Smartphone projection that allows operations via voice command, touchscreen and buttons to control apps and music playback.									
Traffic sign recognition: • Recognises different road signs, including temporary speed restrictions • Displays reminder in the driver information centre and, where fitted, the head-up display									
Seven speakers (five front, two rear)		•	•	•				1	
Bose® Premium Sound System (only available on Nav models, standard on 2.0 (210PS) BiTurbo D 4X4 models. Not available in conjunction with optional emergency spare wheel) •4x45w channels • Bose® digital amplifier with six channels of customised equalisation •7 premium speakers • Subwoofer		0	0	0	0	•	0	583.33	700.00
Steering wheel mounted audio controls for phone, music and cruise control	•	•	•	•	•		•		
Twin USB power sockets for rear seat passengers		•	•	•					
Wireless charger for mobile devices (Maximum device dimensions 75.7 x 23.6mm. Not suitable for Samsung Galaxy S8, S8 plus models)	0	0	0	0	0	0	0	133.33	160.00

2 Insignia Price/Specification Guide

● = Standard equipment. ○ = Optional at extra cost. ▲ = Standard on Nav models, see pricing page for details.



### O = Optional at extra cost.

All OnStar services and Wi-Fi services will cease to be available on 31 December 2020. No trial or paid subscriptions or services, including emergency response services, will be available after that date.

HEATING AND VENTILATION Air conditioning	Design	SRI SRI SRI	Striker New Lyst	Tech Line	Ellie M	CS; N.	Country Country Country	Price (£) exc. VAT	Total (£) inc. VAT
<ul> <li>Air recirculation facility</li> <li>Cabin particulate filter – Removes dust, airborne particles and pollen.</li> <li>Multi-speed fan</li> <li>Illuminated controls</li> <li>Rear floor heating ducts</li> </ul>									
<ul> <li>Electronic climate control including air conditioning <ul> <li>Dual-zone control – Allowing different temperature settings for driver and front passenger.</li> <li>Automatic front seat heating – On models ordered with Winter Pack or leather trim, front seat heating is switched on automatically to help achieve the requested interior temperature.</li> <li>Advanced predictive logic control system using sun and humidity sensors</li> <li>Partial air recirculation – Faster warm up/cool down.</li> <li>Cabin particulate filter – Removes dust, airborne particles and pollen.</li> <li>Automatic air direction and fan speed with manual override</li> <li>LCD temperature display</li> <li>Illuminated controls</li> <li>Rear floor heating ducts</li> </ul> </li> </ul>	0	•	•	•	•	•	•	337.50	405.00
Set and forget temperature control Set different temperature for driver and front passenger									
Additional features     · Four adjustable facia vents · Windscreen demist vents · Side window demist vents	•	•	•	•	•	•	•		
Winter Pack One – models with cloth trim, without VX-Line Interior Pack <ul> <li>Heated leather-covered steering wheel</li> <li>Heated front seats – Three temperature settings.</li> </ul>		0		0			0	550.00	660.00
Winter Pack Two – models with leather trim, without VX-Line Interior Pack  • Heated leather-covered steering wheel  • Heated windscreen  Warm welcome		0		0	0		0	333.33	400.00
Winter Pack Three – models with leather trim and VX-Line Interior Pack • Heated windscreen		0	0	0	0	0	0	125.00	150.00
Winter Pack Four – models with cloth trim and VX-Line Interior Pack		0	0	0			0	341.67	410.00

• = Standard equipment. O = Optional at extra cost.

### **INSIGNIA** FEATURES / OPTIONS

INTERIOR CONVENIENCE / LIGHTING	esion ,	58. 58. 90.	SQ: Var Mai Vici	Tech Lin	ev "no Elite	GS; Mar	Country Tourrey	Price (£)	Total (£)
Convenience features • Front 12-volt electrical accessory socket • Driver's and front passengers sunvisors • Driver's and front passenger's vanity mirrors • Dipping rear-view mirror	<u> </u>	•	•	•	•	•	•	exc. VAT	inc. VAT
Automatically dimming anti-dazzle rear-view mirror – On Design models, fitted in conjunction with Sight and Light Pack. Not available separately.		•	•	•	•	•	•		
Front centre adjustable armrest with 4-litre storage capacity (2.8 litres if optional wireless charger is ordered)	•	•	•	•	•	•			
Standard ambient lighting • Central front courtesy light • Central rear courtesy light • Fade up/fade down • Twin front reading lights with illuminated switches • Twin rear reading lights • Ambient LED facia/centre console downlighter	•	•	•	•	•	•	•		
Premium ambient lighting <ul> <li>Driver's and front passenger's LED illuminated vanity mirrors with flip-up covers</li> <li>Ambient LED lighting in front doors and below audio unit</li> </ul>		•	•	•	•	•	•		
Interior storage • Illuminated glovebox with lid • Front door pockets with 1.5-litre bottle holder • Two drinks holders in centre console • Rear door pockets with 1-litre bottle holder	•	•	•	•	•	•	•		
Storage pockets on front seat backs			•	•	•				
Luggage area • Luggage compartment cover (Grand Sport models) • Luggage compartment retractable cover (Sports Tourer / Country Tourer models) • Illuminated load area • Fully carpeted load area • Interior tailgate handle • Four load restraint lashing eyes • Twin gas-assisted tailgate struts • Storage tray in spare wheel well	•	•	•	•	•	•	•		
Luggage compartment 12-volt electrical accessory socket (Sports Tourer / Country Tourer models)					•	•			
FlexOrganiser <sup>®</sup> Pack (Sports Tourer / Country Tourer models) • Four side rails • 3D storage net • Side net pocket • Four side rail hooks	0	0	0	0	0	•	0	100.00	120.00

• = Standard equipment.  $\bigcirc$  = Optional at extra cost.  $\square$  = Available as part of an extra-cost option pack.

EXTERIOR LIGHTING	Design) Design)	SRI Nav SRI Nav	SQ: Var SQ: Var Nai	Pech Line	Elite I.	CS <sub>M</sub>	Country Country Country	Price (£) exc. VAT	Total (£) inc. VAT
<ul> <li>Standard lighting features</li> <li>LED daytime running lights • LED tail lights • Automatic lighting control: When the automatic lighting control is switched on, the system switches between daytime running lights and headlights automatically depending on external lighting conditions.</li> <li>LED side repeat indicators • Lights-on audible warning: When driver's door is opened an audible warning sounds to alert the lights have been left on.</li> <li>Manual headlight beam levelling: Use to adapt headlight range to the vehicle load to prevent dazzling. • LED brake lights</li> <li>High-level LED centre rear brake light • Rear fog light • Reversing light • Hazard warning lights • Door-to-door illumination: Headlights illuminate the area for an adjustable time after leaving the vehicle. • Welcome lighting: Headlights and tail lights illuminate when the vehicle is unlocked.</li> </ul>	•	•	•	•	•	•	•		
• Automatic lighting control with tunnel detection – on Design models, fitted in conjunction with Sight and Light Pack. Not available separately.		•	•	•	•	•	•		
Front fog lights – also fitted as part of Plus Pack on Design and Tech Line Nav models, where available.	0			0				141.67	170.00
IntelliLux LED <sup>®</sup> Matrix headlights IntelliLux LED <sup>®</sup> Matrix headlights work with the standard Driving Assistance Pack One incorporating front camera system, to provide outstanding lighting performance and enhanced safety. Each headlight features a matrix of 16 individual LED lights. These lights replace both the dipped beam and main beam functions. Each LED illuminates a separate part of the road ahead meaning that by automatically switching lights on and off, illumination is varied to suit traffic and road conditions. The IntelliLux system calculates which LED lights are activated and deactivated using additional data such as ambient light conditions, vehicle speed, steering angle and when the indicators are used. For example, when the front camera system detects an oncoming vehicle, the individual LED lights that would dazzle the oncoming driver are automatically switched off and then switched back on once the vehicle has passed. All other areas remain fully illuminated. Every type of driving environment has been considered: Urban light: With street lighting and speeds up to 34mph, the system automatically enhances the dipped beam function. Highway light: The system recognises when the car is on a dual carriageway or motorway. At higher speeds the light distribution on the right is reduced to minimise glare from the crash barriers whilst the left-side beam is lengthened. Country light: As speeds increase, so does the lighting's performance, illuminating the nearside of the road. Static Cornering light: At lower speeds corners and bends are illuminated to match steering inputs. Parking light: When reversing, additional side-facing lights are activated in the headlights. Tourist mode: The lighting pattern can be adjusted when travelling abroad. Energy saving mode: The IntelliLux LED <sup>®</sup> Matrix system goes into energy saving mode when the engine is automatically stopped. • Dipped beam, main beam and dynamic lighting: 32 electronically controlled LED lights (16 per headlight). • Light main be		0	0	0		•	0	1079.17	1295.00
Sight and Light Pack <ul> <li>Automatic lighting control with tunnel detection</li> <li>Rain-sensitive windscreen wipers</li> <li>Automatically dimming anti-dazzle rear-view mirror</li> <li>High beam assist</li> </ul>	0	•	•	•	•	•	•	200.00	240.00

Insignia Price/Specification Guide

29

• Standard equipment. O = Optional at extra cost. = Available as part of an extra-cost option pack.

	/.	Res.		e /	o /	. /		,	
EXTERIOR CONVENIENCE	Design Design	20; 20; 20; 20;	Ser Var Ser Var Nar VY	Tech Lin	Elite A.	CS: N.	Country Tourity	Price (£) exc. VAT	Total (£) inc. VAT
Windscreen wipers									
Two-speed windscreen wipers with variable intermittent wipe							•		
• Rain-sensitive windscreen wipers – On Design models, fitted in conjunction with Sight and Light Pack. Not available separately.					•	•			
Intermittent rear window wash/wipe (Grand Sport models)	N/C	N/C	N/C	N/C	N/C	N/C		No-cos	t option
Intermittent rear window wash/wipe (Sports Tourer / Country Tourer models)							•		
• Twin electrically adjustable/heated door mirrors • Manually folding door mirrors	•	•	•	•	•	•	•		
• Electrically foldable door mirrors with puddle lights – Fitted as part of Driving Assistance Pack Three and Four and in conjunction with power driver's seat. Not available separately.						•			
Windows • Electrically operated front and rear windows with safety autoreverse and one-touch up/down facility • Heated rear window	•	•	•	•	•	•	•		
Solar heat-absorbing windscreen • Tinted windows		•	•				•		
Dark-tinted rear windows							•		
Noise-reducing laminated side windows	0	0	0	0	0	0	0	183.33	220.00
Power tailgate (Sports Tourer / Country Tourer models) <ul> <li>Keyless entry with two transmitter fobs</li> <li>Under-bumper release sensor</li> <li>Tailgate close switch</li> <li>Maximum opening height can be set to avoid damage in areas with low ceiling heights</li> </ul>		0	0	0	0		0	566.67	680.00
Power tailgate (Sports Tourer models) • Under-bumper release sensor • Tailgate close switch • Maximum opening height can be set to avoid damage in areas with low ceiling heights Easy load access						0		316.67	380.00
Roof rails (Sports Tourer / Country Tourer models)  • Black	•								
Silver-effect						•			
Towing Pack     • Retractable tow bar • Trailer stability programme integrated into ESP system	0	0	0	0	0		0	570.83	685.00

• = Standard equipment. O = Optional at extra cost. N/C = No-cost option. 🔲 = Available as part of an extra-cost option pack.

EXTERIOR STYLING	Design	SRi Nau SRi	SQ: Nau SQ: LY, L, Nau LY, I,	Tech Line	Elite A	GSi M.	Country Country Dourer	, Price (£) exc. VAT	Total (£) inc. VAT
Body styling			•						
Chrome-effect front grille bar      Body-colour door mirrors							•		
Chrome-effect upper window trim (excluding Design Grand Sport models)	•	•	•	•			•		
Body-colour door handles	•						•		
Rear spoiler (Grand Sport models)									
Matt black B-pillars	•								
Gloss black B-pillars				•					
Matt black lower window trim									
Gloss black lower window trim									
GSi front and rear bumpers and side sills									
GSi rear spoiler (Grand Sport models)									
Visible exhaust tailpipes (excluding Grand Sport 1.5 (165PS) Turbo models)									
Anthracite wheel arch and side sill extensions							•		
Front and rear bumpers incorporating silver-effect skid plates							•		
Brushed alloy-effect door mirror housings (only available in conjunction with Exclusive Black Pack)						0		83.33	100.00
Carbon fibre-effect door mirror housings (only available in conjunction with Exclusive Black Pack)						0		83.33	100.00
<ul> <li>VX-Line Styling Pack (not available on 1.6 Turbo D (110PS) ecoTEC models)</li> <li>Sports-style front and rear bumpers</li> <li>Side sills</li> <li>Rear spoiler (Grand Sport models)</li> <li>Visible exhaust tailpipe (excluding Grand Sport 1.5 (165PS) Turbo and 1.6 (136PS) Turbo D models)</li> <li>Not available with Aegean Blue solid paint</li> </ul>		0	•	0	0			708.33	850.00
Tech Line Nav Plus Pack (not available on 1.6 diesel ecoTEC models)         • 18-inch technical grey diamond-cut alloy wheels       • 245/45 R 18 tyres       • Front fog lights				0				416.67	500.00
Exclusive Black Pack • Gloss black upper window trim • Gloss black roof rails (Sports Tourer models) • Gloss black front grille bar and grille surround • Gloss black front fog light bezels • Gloss black door mirror housings • Insignia name deleted from tailgate						0		416.67	500.00

• = Standard equipment. O = Optional at extra cost. 🔲 = Available as part of an extra-cost option pack.

# **INSIGNIA** FEATURES / OPTIONS

EXTERIOR COLOURS	Design	901 Nav 501 Nav 501	SRIVAL SRIVEL	Tech Ling Nav Ling	Elite A	CS: N.	Country Tourer	Price (£) exc. VAT	Total (£) inc. VAT
Aegean Blue • Solid paint • Not available on Grand Sport SRi/SRi Nav models	•	•		•	•		•		
Summit White • Brilliant paint • Standard colour on Grand Sport SRi/SRi Nav models	0	•	•	0	0	•	0	237.50	285.00
• Brilliant paint	0	0	0	0	0	0	0	237.50	285.00
Satin Steel Grey • Two-coat metallic paint • Not available on GSi Nav models Mineral Black • Two-coat metallic paint	0	0	0	0	0	0	0	504.17	605.00
• Two-coat metallic paint • Two-coat metallic paint • Two-coat metallic paint • Two-coat metallic paint • Two-coat pearlescent paint				0					
Darkmoon Blue • Two-coat premium paint • Two-coat premium paint • Two-coat premium paint • Two-coat premium paint	0	0	0	0	0		0	545.83	655.00
Abalone White • Tri-coat premium paint	0	0	0	0	0	0	0	729.17	875.00

● = Standard equipment. O = Optional at extra cost.

The colours reproduced may vary slightly from the actual paint colour. As a result they should be used as a guide only. Your Vauxhall Retailer has a comprehensive display of our paint samples.

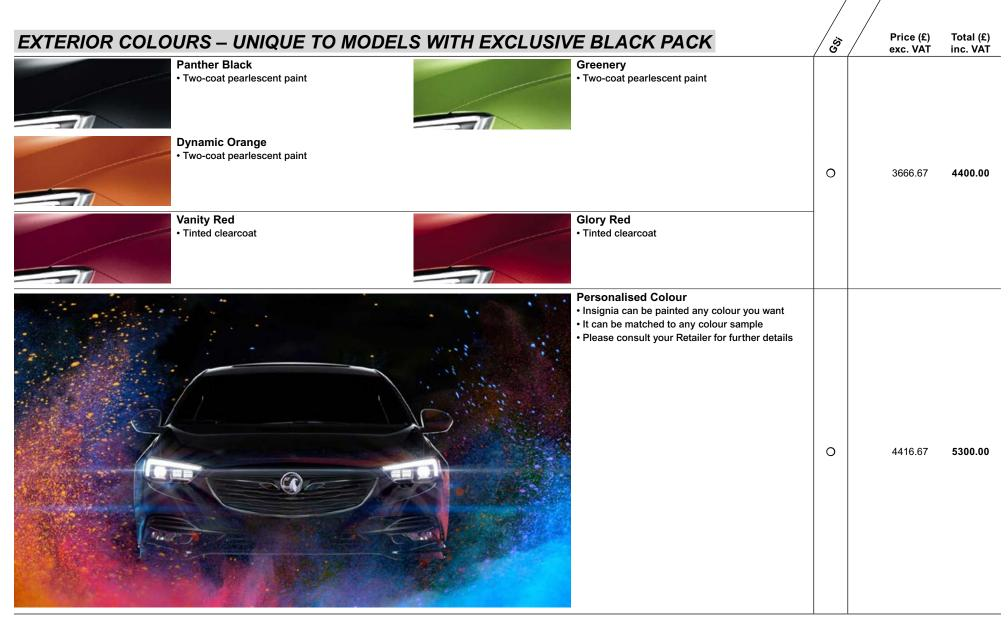
### **INSIGNIA** FEATURES / OPTIONS

EXTERIOR COLOURS	S – UNIQUE TO MODEL	S WITH EXCLUSIV	E BLACK PACK	<i>.</i> ;;;	Price (£) exc. VAT	Total (£) inc. VAT
	Black d paint		Racing Grey • Solid paint			
	t Champagne -coat metallic paint		Scorpio Grey • Two-coat metallic paint			
	cco Brown -coat metallic paint		Electric Yellow • Two-coat metallic paint	0	3666.67	4400.00
	sea Blue -coat metallic paint		Shadow Grey • Two-coat metallic paint			
	ado Blue -coat metallic paint		Power Blue • Two-coat metallic paint			

O = Optional at extra cost.

The colours reproduced may vary slightly from the actual paint colour. As a result they should be used as a guide only. Your Vauxhall Retailer has a comprehensive display of our paint samples.

### **INSIGNIA** FEATURES / OPTIONS



# **INSIGNIA** FEATURES / OPTIONS

		SRI SRI SRI	Sol Ver	Cech Lin	Ellie A.	184	10 1 1 1 1 1 1 1 1 1 1 1 1 1 1 1 1 1 1	7	
WHEELS AND TYRES	20	\$  \$`\$	18	Ker K	Ellie	GS; N	Country Value	Price (£) exc. VAT	Total (£) inc. VAT
Steel emergency spare wheel offer – 16-inch / 17-inch		/	/	/	/		<u> </u>		
1.5 (140PS) Turbo (Grand Sport / Sports Tourer 16-inch)	0								
1.5 (165PS) Turbo / 1.5 (165PS) Turbo auto (Grand Sport 16-inch / Sports Tourer 17-inch)	0	0	0	0	0				
1.6 (200PS) Turbo D auto (Grand Sport / Sports Tourer 17-inch)			0		0				
1.6 (110PS) Turbo D ecoTEC (Grand Sport / Sports Tourer 16-inch)	0	0		0	0			91.67	110.00
1.6 (136PS) Turbo D (Grand Sport 16-inch / Sports Tourer 17-inch)	0	0	0	0	0			91.07	110.00
1.6 (136PS) Turbo D auto (Grand Sport / Sports Tourer 17-inch)	0	0	0	0	0				
2.0 (170PS) Turbo D Bluelnjection manual / auto (Grand Sport / Sports Tourer / Country Tourer 17-inch)	0	0	0	0	0		0		
2.0 (170PS) Turbo D 4X4 BlueInjection (Country Tourer 17-inch)							0		
<ul> <li>17-inch bi-colour structure wheels</li> <li>215/55 R 17 ultra-low rolling resistance tyres (1.6 diesel engines)</li> <li>Emergency tyre inflation kit (in lieu of spare wheel)</li> </ul>	•								
<ul> <li>17-inch five twin-spoke alloy wheels</li> <li>215/55 R 17 ultra-low rolling resistance tyres (1.6 diesel engines)</li> <li>225/55 R 17 tyres (excluding 1.6 diesel engines)</li> <li>Emergency tyre inflation kit (in lieu of spare wheel)</li> </ul>		•		•					
All models excluding 1.6 diesel	•								
• 1.6 diesel manual models only. Not available with other models									

• = Standard equipment. O = Optional at extra cost.

WHEELS AND TYRES	Design Design	SRI Nau SRI SRI	Spirts	Tech Linc	Ellie N.	CSi N.	County County	Price (£) exc. VAT	Total (£) inc. VAT
<ul> <li>18-inch five-spoke alloy wheels</li> <li>245/45 R 18 tyres (ultra-low rolling resistance tyres on 1.6 diesel auto)</li> <li>Emergency tyre inflation kit (in lieu of spare wheel)</li> <li>Not available on 1.6 diesel manual models</li> </ul>			•						
<ul> <li>18-inch multi-spoke bi-colour technical grey diamond-cut alloy wheels</li> <li>245/55 R 18 (ultra-low rolling resistance tyres on 1.6 diesel auto)</li> <li>Emergency tyre inflation kit (in lieu of spare wheel)</li> <li>Not available on 1.6 diesel manual models</li> <li>Available as part of Plus Pack on Tech Line Nav models</li> </ul>		0		0	•			420.83	505.00
<ul> <li>18-inch five twin-spoke bi-colour technical grey alloy wheels</li> <li>235/50 R 18 tyres</li> <li>Emergency tyre inflation kit (in lieu of spare wheel)</li> </ul>							•		
20-inch five twin-spoke bi-colour high gloss black alloy wheels • 245/35 R 20 tyres • Emergency tyre inflation kit (in lieu of spare wheel)		0		0				829.17	995.00
Only available as an option on 2.0 (170PS) Turbo D models			0		0			733.33	880.00
Standard on 1.6 (200PS) Turbo and 2.0 (210PS) BiTurbo D models			•		•				
<ul> <li>20-inch bi-colour five twin-spoke alloy wheels</li> <li>245/35 R 20 Michelin Pilot Sport 4S tyres</li> <li>Emergency tyre inflation kit (in lieu of spare wheel)</li> </ul>						•			

• = Standard equipment. O = Optional at extra cost.

7

7

### **PETROL ENGINES**

	1.5 (140PS) Turbo	1.5 (165PS) Turbo	1.6i Turbo (200PS)
	with Start/Stop	with Start/Stop	with Start/Stop
Capacity	1490cc	1490cc	1598cc
Maximum power	140PS (103kW) @ 5600rpm	165PS (121kW) @ 5600rpm	200PS (147kW) @ 4700-5500rpm
Maximum torque	250Nm (184 lb.ft.) @ 2000-4100rpm	250Nm (184 lb.ft.) @ 2000-4500rpm	300Nm (221 lb.ft.) @ 1700-4700rpm
Configuration	4 cylinders, 4 valves per cylinder,	4 cylinders, 4 valves per cylinder,	4 cylinders, 4 valves per cylinder,
	double overhead camshafts	double overhead camshafts	double overhead camshafts
Fuel/induction system	Turbocharger with intercooler.	Turbocharger with intercooler.	Water-cooled turbocharger with intercooler.
	Variable Valve Timing (VVT).	Variable Valve Timing (VVT),	Variable Valve Timing (VVT).
	Direct fuel injection	Direct fuel injection	Central direct fuel injection
Emission compliance	Euro 6d-TEMP (6.2).	Euro 6d-TEMP (6.2).	Euro 6d-TEMP (6.2).
	Petrol Particulate Filter	Petrol Particulate Filter	Petrol Particulate Filter
Service interval	20,000 miles or 1 year (whichever occurs sooner)	20,000 miles or 1 year (whichever occurs sooner)	20,000 miles or 1 year (whichever occurs sooner)

20,000 miles or 1 year (whichever occurs sooner)

### **DIESEL ENGINES**

Service interval

	1.6 (110PS) Turbo D ecoTEC with Start/Stop	1.6 (136PS) Turbo D with Start/Stop
Capacity	1598cc	1598cc
Maximum power	110PS (81kW) @ 4000rpm	136PS (100kW) @ 3500-4000rpm
Maximum torque	300Nm (221 lb.ft.) @ 2000rpm	320Nm (236 lb.ft.) @ 2000-2250rpm
Configuration	4 cylinders, 4 valves per cylinder, double overhead camshafts	4 cylinders, 4 valves per cylinder, double overhead camshafts
Fuel/induction system	Turbocharger with intercooler. Common rail fuel injection	Variable geometry turbocharger with intercooler. Common rail fuel injection
Emission compliance	Euro 6d-TEMP (6.2). Diesel Particulate Filter	Euro 6d-TEMP (6.2). Diesel Particulate Filter
Service interval	20,000 miles or 1 year (whichever occurs sooner)	20,000 miles or 1 year (whichever occurs sooner)
	2.0 (170PS) Turbo D with Start/Stop	2.0 (210PS) BiTurbo D with Start/Stop
Capacity	1956cc	1956cc
Maximum power	170PS (125kW) @ 3750rpm	210PS (154kW) @ 4000rpm
Maximum torque	400Nm (295 lb.ft.) @ 1750-2500rpm	480Nm (354 lb.ft.) @ 1500rpm
Configuration	4 cylinders, 4 valves per cylinder, double overhead camshafts	4 cylinders, 4 valves per cylinder, double overhead camshafts
Fuel/induction system	Variable geometry turbocharger with intercooler. Common rail fuel injection	Two stage turbocharger with intercooler. Common rail fuel injection
Emission compliance	Euro 6d-TEMP (6.2). Diesel Particulate Filter	Euro 6d-TEMP (6.2). Diesel Particulate Filter

20,000 miles or 1 year (whichever occurs sooner)

### **GRAND SPORT PERFORMANCE, FUEL ECONOMY AND EMISSIONS**

	Wheel		rmance rer's figures) Acceleration	m	Fuel economy pg (litres/100kn Extra-		CO,	Vahiala	Excise Duty*	Benefit in kind company car taxation rates
	size (inches)	speed (mph)	0-60mph (sec)	Urban driving	urban driving	Combined figure	emissions g/km <sup>#</sup>	First year rate	Standard rate	– 2018/19 tax year
Manual										
1.5 (140PS) Turbo	17/18	130	9.3	39.9 (7.1)	59.4 (4.8)	50.4 (5.6)	129	£165	£140	26%
1.5 (165PS) Turbo	17/18	138	8.4	39.9 (7.1)	59.4 (4.8)	50.4 (5.6)	129	£165	£140	26%
1.6 (200PS) Turbo	20	146	7.2	35.3 (8.0)	53.3 (5.3)	44.8 (6.3)	145	£205	£140	30%
1.6 (110PS) Turbo D ecoTEC (with ULRR tyres)	17	127	11.1	54.3 (5.2)	72.4 (3.9)	64.2 (4.4)	116	£205	£140	28%
1.6 (136PS) Turbo D (with ULRR tyres)	17	131	9.9	49.6 (5.7)	70.6 (4.0)	61.4 (4.6)	121	£205	£140	29%
2.0 (170PS) Turbo D	17/18	140	8.2	42.8 (6.6)	61.4 (4.6)	53.3 (5.3)	141	£515	£140	33%
2.0 (170PS) Turbo D	20	140	8.2	40.9 (6.9)	61.4 (4.6)	51.4 (5.5)	144	£515	£140	33%
Automatic										
1.5 (165PS) Turbo	17/18	135	8.8	37.2 (7.6)	55.7 (5.1)	47.1 (6.0)	138	£205	£140	28%
1.6 (200PS) Turbo	20	144	7.5	34.0 (8.3)	49.6 (5.7)	42.2 (6.7)	153	£515	£140	31%
1.6 (136PS) Turbo D (with ULRR tyres)	17/18	127	10.2	43.5 (6.5)	62.8 (4.5)	54.3 (5.2)	137	£515	£140	32%
2.0 (170PS) Turbo D	17/18	139	8.4	40.4 (7.0)	61.4 (4.6)	51.4 (5.5)	146	£515	£140	34%
2.0 (170PS) Turbo D	20	139	8.4	39.8 (7.1)	60.1 (4.7)	50.4 (5.6)	147	£515	£140	34%
2.0 (210PS) BiTurbo D 4X4 (exc. GSi Nav)	20	145	7.4	30.4 (9.3)	49.6 (5.7)	40.4 (7.0)	184	£1240	£140	37%
2.0 (210PS) BiTurbo D 4X4 GSi Nav	20	145	7.4	30.1 (9.4)	48.7 (5.8)	39.8 (7.1)	187	£1240	£140	37%

ULRR = Ultra-low rolling resistance. \* = Correct at time of publication.

# = Fuel consumption data and CO<sub>2</sub> emission data are determined using the Worldwide harmonized Light vehicles Test Procedure (WLTP), and the relevant values are translated back to allow the comparability into NEDC, according to regulations R (EC) No. 715/2007, R (EU) No. 2017/1153 and R (EU) No. 2017/1151. The values do not take into account in particular use and driving conditions, equipment or options and may vary depending on the format of tyres. For more information on official fuel consumption and CO<sub>2</sub> emission values, please read the guidelines at http://carfueldata.dft.gov.uk/ and for more information on WLTP please see www.vauxhall.co.uk/wltp

### SPORTS TOURER PERFORMANCE, FUEL ECONOMY AND EMISSIONS

			rmance irer's figures)	m	Fuel economy pg (litres/100km					Benefit in kind company car
	Wheel size (inches)	Maximum speed (mph)	Acceleration 0-60mph (sec)	Urban driving	Extra- urban driving	Combined figure	CO <sub>2</sub> emissions g/km <sup>#</sup>	Vehicle I First year rate	Excise Duty* Standard rate	taxation rates – 2018/19 tax year
Manual										
1.5 (140PS) Turbo	17/18	129	9.6	39.2 (7.2)	58.3 (4.8)	49.6 (5.7)	131	£205	£140	27%
1.5 (165PS) Turbo	17/18	135	8.6	39.2 (7.2)	58.3 (4.8)	49.6 (5.7)	131	£205	£140	27%
1.6 (200PS) Turbo	20	144	7.4	34.0 (8.3)	50.4 (5.6)	42.8 (6.6)	151	£515	£140	31%
1.6 (110PS) Turbo D ecoTEC (with ULRR tyres)	17	126	10.9	52.3 (5.4)	67.3 (4.2)	61.4 (4.6)	121	£205	£140	29%
1.6 (136PS) Turbo D (with ULRR tyres)	17	129	10.1	48.7 (5.8)	67.3 (4.2)	58.9 (4.8)	125	£205	£140	30%
2.0 (170PS) Turbo D	17/18	139	8.4	40.4 (7.0)	61.4 (4.6)	51.4 (5.5)	145	£515	£140	34%
2.0 (170PS) Turbo D	20	139	8.4	38.7 (7.3)	60.1 (4.7)	50.4 (5.6)	148	£515	£140	34%
Automatic										
1.5 (165PS) Turbo	17/18	133	9.0	36.0 (7.9)	53.9 (5.2)	45.6 (6.2)	144	£205	£140	29%
1.6 (200PS) Turbo	20	143	7.7	34.0 (8.3)	48.7 (5.8)	42.2 (6.7)	154	£515	£140	31%
1.6 (136PS) Turbo D (with ULRR tyres)	17/18	126	10.5	42.8 (6.6)	62.8 (4.5)	53.3 (5.3)	139	£515	£140	32%
2.0 (170PS) Turbo D	17/18	137	8.6	39.8 (7.1)	60.1 (4.7)	50.4 (5.6)	148	£515	£140	34%
2.0 (170PS) Turbo D	20	137	8.6	39.2 (7.2)	58.9 (4.8)	49.6 (5.7)	150	£515	£140	35%
2.0 (210PS) BiTurbo D 4X4 (exc. GSi Nav)	20	144	7.5	30.1 (9.4)	48.7 (5.8)	39.8 (7.1)	187	£1240	£140	37%
2.0 (210PS) BiTurbo D 4X4 GSi Nav	20	144	7.5	30.1 (9.4)	48.7 (5.8)	39.8 (7.1)	188	£1240	£140	37%

### COUNTRY TOURER PERFORMANCE, FUEL ECONOMY AND EMISSIONS

			PerformanceFuel economynanufacturer's figures)mpg (litres/100km)#aximumAccelerationExtra-				CO₂	Vehicle E	Benefit in kind company car taxation rates	
	size (inches)	speed (mph)	0-60mph (sec)	Urban driving	urban driving	Combined figure	emissions g/km <sup>#</sup>	First year rate	Standard rate	– 2018/19 tax year
Manual										
2.0 (170PS) Turbo D	18	137	8.6	38.7 (7.3)	60.1 (4.7)	49.6 (5.7)	150	£515	£140	35%
2.0 (170PS) Turbo D 4X4	18	135	9.3	36.2 (7.8)	53.3 (5.3)	45.6 (6.2)	164	£830	£140	37%
Automatic										
2.0 (170PS) Turbo D	18	135	8.8	39.2 (7.2)	57.5 (4.9)	48.7 (5.8)	151	£830	£140	35%
2.0 (210PS) BiTurbo D 4X4	18	142	7.7	30.1 (9.4)	48.7 (5.8)	39.2 (7.2)	188	£1240	£140	37%

ULRR = Ultra-low rolling resistance. \* = Correct at time of publication.

# = Fuel consumption data and CO<sub>2</sub> emission data are determined using the Worldwide harmonized Light vehicles Test Procedure (WLTP), and the relevant values are translated back to allow the comparability into NEDC, according to regulations R (EC) No. 715/2007, R (EU) No. 2017/1153 and R (EU) No. 2017/1151. The values do not take into account in particular use and driving conditions, equipment or options and may vary depending on the format of tyres. For more information on official fuel consumption and CO<sub>2</sub> emission values, please read the guidelines at http://carfueldata.dft.gov.uk/ and for more information on WLTP please see www.vauxhall.co.uk/wltp

### TRANSMISSION

#### Six-speed manual gearbox

Petrol engines: 1.5 (140PS) Turbo, 1.5 (165PS) Turbo and 1.6 (200PS) Turbo models Diesel engines: 1.6 (110/136PS) Turbo D and 2.0 (170PS) Turbo D models

#### Automatic transmission with ActiveSelect®

Six-speed automatic transmission: Optional at extra cost on 1.5 (165PS) Turbo / 1.6 (200PS) Turbo / 1.6 (136PS) Turbo D models.

Eight-speed automatic transmission: Standard on 2.0 (210PS) BiTurbo D 4X4, optional at extra cost on 2.0 (170PS) Turbo D front-wheel drive models. The latest generation automatic transmissions available on Insignia, incorporating Start/Stop technology, offer improved fuel economy and refinement over previous versions. On the road, a wide selection of shift patterns is adapted to the style and habits of the driver, anticipating when maximum acceleration or maximum efficiency is required. The electronic control will also adapt to the prevailing road conditions, reducing gear shifting when climbing or descending and using engine braking assistance during down changes. The ActiveSelect® manual mode allows the gear lever to be used like a sequential manual gearbox you simply push the lever forward or back to change up or down the gears. The eight-speed transmission includes a range of driver-selectable modes.

### Four-wheel drive system

Standard on Elite Nav 2.0 (210PS) BiTurbo D 4X4, GSi Nav and Country Tourer 4X4 models. The sophisticated four-wheel drive system replaces the conventional rear axle differential with two electronically controlled clutches which allows Insignia to take advantage of the latest torque vectoring technology. This ensures that torque is directed to the wheels with the greatest grip, thus improving handling in all conditions and traction in slippery conditions.

### **INSURANCE GROUPS**

### FUEL TANK CAPACITY

62 litres (13.6 gallons)

### **ADBLUE TANK CAPACITY**

15 litres (3.3 gallons)

	Design/	SRi/		Tech Line			
	Design Nav	SRi Nav	SRi VX-Line Nav	Nav	Elite Nav	GSi	Country Tourer
1.5 (140PS) Turbo	14E	-	-	-	-	-	-
1.5 (165PS) Turbo	16E	17E	17E	17E	17E	-	_
1.6 (200PS) Turbo	_	_	25E	_	25E	-	_
1.6 (110PS) Turbo D	13E	14E	_	14E	16E	-	_
1.6 (136PS) Turbo D	15E/16E	16E	16E	16E	18E	-	_
2.0 (170PS) Turbo D	20E	20E	21E	21E	23E	_	20E
2.0 (210PS) BiTurbo D	_	-	_	-	27E	28E	24E

### WEIGHTS AND TOWING DATA kg

		Gross vehicle weight		Maximum towing weights Trailer with brakes (without brakes)		
	Grand Sport	Sports Tourer	Country Tourer	Grand Sport	Sports Tourer	Country Tourer
1.5 (140PS) Turbo	2015	2080	-	1405 (700)	1405 (730)	-
1.5 (165PS) Turbo	2015	2085	-	1405 (700)	1405 (730)	-
1.5 (165PS) Turbo automatic	2040	2110	_	1405 (700)	1405 (730)	-
1.6 (200PS) Turbo	2090	2130	_	1410 (730)	1410 (750)	_
1.6 (200PS) Turbo automatic	2110	2165	_	1410 (730)	1410 (750)	-
1.6 (110PS) Turbo D ecoTEC	2035	2125	_	1405 (720)	1405 (750)	-
1.6 (136PS) Turbo D	2070	2140	-	1405 (730)	1405 (750)	-
1.6 (136PS) Turbo D automatic (inc. Sports Tourer)	2095	2165	_	1300 (730)	1300 (750)	_
2.0 (170PS) Turbo D	2185	2240	2240	1950 (750)	1950 (750)	1950 (750)
2.0 (170PS) Turbo D automatic	2220	2270	2270	1700 (750)	1700 (750)	1700 (750)
2.0 (170PS) Turbo D 4X4	_	_	2330	_	_	2200 (750)
2.0 (210PS) BiTurbo D 4X4	2340	2390	2380	1805 (750)	1805 (750)	1805 (750)

Gross vehicle weight is the total permissible weight of the vehicle including passengers and their luggage. The maximum roof rack loading should not exceed 100kg on all models. The maximum towing weights are based on the ability of the car, with two occupants of 75kg each, to restart on a 12% gradient, which is approximately 1 in 8.3, at sea level. The permitted trailer load applies up to the specified incline and up to an altitude of 1000 metres above sea level. The permissible gross train weight decreases by 10% for every 1000 metres of additional altitude. Any extra weight, such as luggage or additional passengers, should be deducted from the maximum towing weight. With a trailer fully loaded, maximum noseweight should not exceed 60kg (75kg on Sports Tourer models, 90kg on 2.0 (170PS) Turbo D and 2.0 (210PS) BiTurbo 4x4 models). Always fit Vauxhall towing attachments and accessories available from your Vauxhall Retailer. They are designed specifically for Vauxhall models and carry as 12-month guarantee. During trailer towing do not exceed a maximum speed of 60mph. This speed limit is also applicable in countries with higher permitted speeds for trailer-vehicle combinations. Pay attention to the local speed limits. For trailers with low driving stability and caravans the use of an oscillation damper is strongly recommended.

### SUSPENSION

Front: Independent. Lightweight MacPherson struts with gas-pressure dampers and coil springs. Anti-roll bar. **Rear:** Lightweight multi-link (FWD - 4-link; 4X4 – 5-link) with rising-rate mini-block coil springs and gas-pressure dampers. Anti-roll bar.

• GSi Nav models feature an uprated sports chassis with lower ride height and specially tuned dampers **FlexRide (Adaptive Stability Technology) system** FlexRide offers drivers the choice of three distinct driving modes – Normal (default setting), Sport or Tour. GSi Nav models include a fourth, unique, Competition mode.  Sport mode: This stiffens the car's suspension and sharpens steering and throttle responses. It also raises the threshold at which the ESP and traction control systems are activated, enhancing dynamic performance

- Tour mode: Ideal for long motorway journeys, the Tour mode adjusts the dampers to a softer setting to create a perceptibly smoother ride and further enhance Insignia's ride comfort
- Continuous damping control: Utilises data from up to 11 variables including acceleration, braking and cornering to constantly control the suspension for optimum stability, driver engagement and comfort.
   Operates in all three driving modes

#### **BODY** Aerodynamic drag co-efficient: Cd 0.26

STEERING

Speed-sensitive electric power-assisted steering

- Turning circle (kerb-to kerb):
- 11.15m (36.6ft.)

### BRAKING AND STABILITY


- Electronic Stability Programme (ESP)
- · Cornering brake control
- · Straight line stability control
- Rollover mitigation
- Drag torque control
- Hill start assist
- Anti-lock Braking System (ABS)
- · Emergency brake assist
- Fading brake support
- Electronic brakeforce distribution
- · Adaptive brake lights

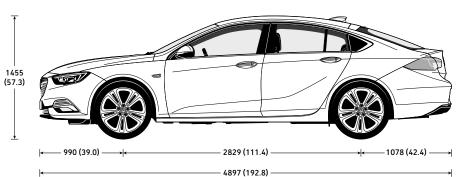
### 1.5 (140PS/165PS) Turbo

Front ventilated discs: 300mm diameter Rear discs: 288mm diameter 1.6 (110PS) Turbo D Front ventilated discs: 300mm diameter Rear discs: 288mm diameter 1.6 (136PS) Turbo D Front ventilated discs: 321mm diameter Rear discs: 288mm diameter 1.6 (200PS) Turbo Front ventilated discs: 300mm diameter Rear discs: 288mm diameter 2.0 (170PS) Turbo D Front ventilated discs: 321mm diameter Rear ventilated discs: 315mm diameter 2.0 (170PS) Turbo D 4X4 Front ventilated discs: 321mm diameter Rear ventilated discs: 315mm diameter 2.0 (210PS) BiTurbo D 4X4 (excluding GSi Nav) Front ventilated discs: 321mm diameter Rear ventilated discs: 315mm diameter 2.0 (210PS) BiTurbo D 4X4 GSi Nav Front ventilated discs: 345mm diameter Rear ventilated discs: 315mm diameter

### EXTERIOR DIMENSIONS millimetres (inches)

### **Grand Sport**





### LOADSPACE DIMENSIONS mm (inches)

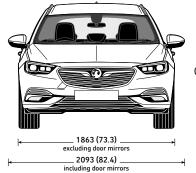
Grand Sport	Sports Tourer
1940 (76.4)	2005 (78.9)
1133 (44.6)	1178 (46.3)
1030 (40.5)	1030 (40.5)
722 (28.4)	794 (31.2)
557 (21.9)	711 (28.0)
	1940 (76.4) 1133 (44.6) 1030 (40.5) 722 (28.4)

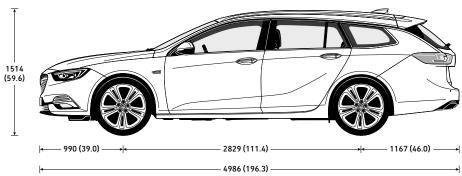
### LOADSPACE CAPACITIES\* litres (cu.ft.)

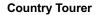
	Grand Sport	Sports Tourer
Rear seat up (under luggage compartment cover)	490 (17.3)	560 (19.8)
Rear seat down (measured to roof)	1450 (51.1)	1665 (58.8)
* = Measured using the ECIE method. When an or	tional spare wheel is s	necified loadspace

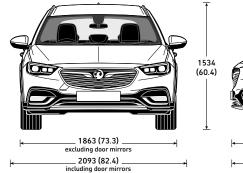
capacity is reduced due to a raised luggage compartment floor.

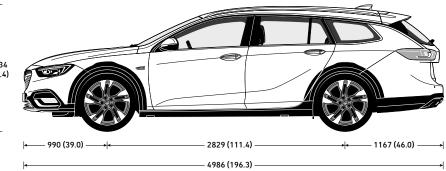
**Sports Tourer** 











# **INSIGNIA** COMPANY CAR DRIVER/FLEET INFORMATION

### **DESIGN AND TECH LINE HIGH** SPEC. LOW P11D

Specifically developed for businesses and company car drivers alike, our Design and Tech Line models are seriously fit for Fleet.

Design models all feature very low P11D values, generous standard specification with a choice of high tech ecoTEC engines for great fuel economy and low emissions.

For even more standard specification, step up to our Tech Line range again you are guaranteed low P11D values, plus great standard kit including Sat Nav, Bluetooth®, USB connection and digital radio.

With Design and Tech Line you can take for granted low Whole Life Costs and low company car driver taxation.

> FREE 3 DAY **TEST DRIVE**

### COMPANY CAR DRIVER FREE\* 3 DAY TEST DRIVE

Our free\* 3 Day Test Drive programme is open to all Company Car Drivers. It allows you to choose most models in the current Vauxhall line-up (exclusions apply). With full insurance cover provided, it gives you a meaningful length of time to make an informed decision about your next company car.

Click below to book your free\* test drive www.vauxhall3dtd.co.uk or call 0330 587 8221\*\*

\*The free 3 Day Test Drive programme is open to Company Car Drivers and Fleet Decision Makers. Available for UK Mainland only. Terms and conditions apply. Full terms and conditions can be found at vauxhallfleet.co.uk/testdrive/index/terms. \*\*Telephone lines open Monday-Friday 9.00am to 5.00pm excluding Bank Holidays. Calls may be recorded or monitored for quality and/or training purposes

### BENEFIT IN KIND COMPANY CAR TAXATION<sup>†</sup>

The car benefit charge will be the car's list price (including VAT, options and accessories fitted, delivery to Retailer and number plates, but excluding Vehicle Excise Duty and new vehicle first registration fee) multiplied by the percentage charge for the CO<sub>2</sub> emissions band in which the car falls (see table opposite). Multiply this figure by your personal income tax rate (20%<sup>tt</sup> for Bas Rate, 40%<sup>††</sup> for Higher Rate) to calculate your annual benefit in kind tax liability.

#### Example:

5) Turbo D					
Insignia Tech Line Nav 1.6 (110PS) Turbo D					
ons 116g/km)					
£22745.00					
(£205.00)					
(£55.00)					
£22485.00					
aint					
£605.00					
value)					
£23090.00					
£6465.00					

Basic Rate (20%) tax payer £1293.00 Higher Rate (40%) tax payer £2586.00

+ = Please note this Price Guide provides taxation information as a guide only. Vauxhall does not provide taxation guidance. Drivers should always take professional advice on their own tax position. ++ = Excludes residents of Scotland.

#### BIK FOR SCOTTISH RESIDENTS

Effective 6 April 2018 the Scottish Government have introduced their own BIK taxation structure. This only applies to Company Car Drivers that are Scottish taxpayers. HMRC will determine whether or not an individual is a Scottish taxpayer based on where their main place of residence is.

- The BIK rates for Scotland are:
- Over £11,850-£13,850 Starter Rate 19% Over £13.850-£24.000 Basic Rate 20%
- Over £24,000-£43,430 Intermediate Rate 21% Over £43,430-£150,000 Higher Rate 41%
- Above £150.000 Top Rate 46%

	CO <sub>2</sub>		e of car's
	emissions	price to	be taxed
e	in grams	Non-Diesel <sup>‡</sup>	Diesel <sup>‡‡</sup>
	per	2018-19	2018-19
	kilometre	tax year	tax year
Э	Up to 50	13	17
ge	51-75	16	20
ie	76-94	19	23
е	95-99	20	24
asic	100-104	21	25
	105-109	22	26
	110-114	23	27
	115-119	24	28
	120-124	25	29
m)	125-129	26	30
.00	130-134	27	31
00)	135-139	28	32
00)	140-144	29	33
.00	145-149	30	34
	150-154	31	35
.00	155-159	32	36
	160-164	33	37
.00	165-169	34	37
	170-174	35	37
.00	175-179	36	37
	180 and above	37	37

‡ = Also applies to diesel vehicles that meet the Real Driving Emissions Step 2 (RDE2).  $\pm\pm$  = Applies to vehicles that do not meet the Real Driving Emissions Step 2 (RDE2).

To calculate your own personal liability a car tax calculator is available at: https://www.vauxhallfleet.co.uk/toolbox

### FLEET TOOLBOX

Discover the facts in our online Toolbox for both Company Car Drivers and Fleet Decision Makers. The Fleet Toolbox has a host of useful

calculators, comparators, interactive listings and information. Visit the Fleet Toolbox by going to www.vauxhall-toolbox.co.uk

### ROADTRIP APP

The Vauxhall RoadTrip App is a free app that calculates and logs



your mileage expenses for any UK business trips and generates reports to help you complete your mileage claims. Available for both iPhone and Android, visit www.vauxhall-toolbox.co.uk or visit the iPhone or Android stores and search for Vauxhall RoadTrip to download it to your smartphone or tablet.

### CONTACT VAUXHALL FLEET

Please contact one of our dedicated sales teams who will be happy to help with your particular enquiry.

**Company Car Drivers** Call: 0345 111 2020 Email: company-car@vauxhallinfo.co.uk

Telephone lines are open

- Monday to Friday 8.00am-9.00pm
- Saturday and Sunday 9.00am-6.00pm

#### Fleet Decision Makers

Depending on the size of your fleet of vehicles, we have a dedicated team to handle your enquiries. The lines are open Monday to Friday excluding Bank Holidays.

#### 1-24 vehicles

Call: 0845 076 2254 (8.30am-5.00pm) Email: b2bsales@vauxhall.co.uk

#### 25+ vehicles

Call: 0330 587 8222 (8.30am-5.00pm) Email: vauxhallfleet@vauxhall.co.uk

Special Vehicles (Police, Fire and Ambulance) Call: 01582 409999 (8.30am-5.00pm) Email: vauxhallspecialvehicles@vauxhall.co.uk

# **INSIGNIA** ADDITIONAL INFORMATION

### **ON-THE-ROAD PRICES**

To eliminate uncertainty about hidden costs when buying a new car, Vauxhall publishes on-the-road recommended retail prices (RRP) and these are shown in the pricing tables within this price guide. These prices include VAT, number plates and delivery to Retailer of £700.00 (including £116.67 VAT), 12 months' Government Vehicle Excise Duty (see opposite for details) and the DVLA new vehicle first registration fee of £55.00\*.

Please note: The on-the-road recommended retail price (RRP) does not include fuel supplied by the Retailer, motor insurance or any other goods or services supplied by agreement between the Retailer and the customer.

### **PRICE PROTECTION**

Order a new Vauxhall for build in the current model year (as confirmed by your Retailer) for delivery no more than three months in advance and the price you are quoted is the price you pay. This is irrespective of any subsequent price rises between placing your order and delivery of your new car, but you must take delivery as soon as the car is available. Vauxhall Motors Limited is not liable for price adjustments caused by Government changes in the rate of VAT (currently 20%), Vehicle Excise Duty, DVLA new vehicle first registration fee or by any other applicable legislation or regulations.

### VAUXHALL FINANCE LEASING

Vauxhall Finance Leasing is a trading style of Vauxhall Finance plc. Working with the Vauxhall Retailer network we provide competitive car and van leasing solutions for business users and private individuals. We combine the support of a national contract with the convenience of a local contact. For further information, please contact your local Vauxhall Retailer or visit **www.vauxhall.co.uk/leasing** 

### IN THE EVENT OF AN ACCIDENT...

Vauxhall Accident Management helps keep you mobile following an accident. Benefits include vehicle recovery, Vauxhall-approved repairs and contacting your insurer. For more details, visit vauxhall.co.uk/AccidentManagement

### **VEHICLE EXCISE DUTY**

The amount of Vehicle Excise Duty (road fund licence) payable on new cars varies depending on the level of carbon dioxide (CO<sub>2</sub>) emissions produced by the vehicle. CO<sub>2</sub> emissions are measured in grammes (g) per kilometre (km) travelled and divided into 13 charging bands shown in the table below.

A 'first year rate' of Vehicle Excise Duty is payable on all new cars and in subsequent years the amount payable reverts to the 'standard rate'. From 1 April 2017 the breakpoints for each of these bands have been revised. Also, for vehicles with a list price over £40,000, including factory-fitted options, an additional £310 is payable for the first five years of standard rate payments.

### **VEHICLE EXCISE DUTY\***

	CO <sub>2</sub> emissions	First year rate		Standard rate
		Non-diesel**	Diesel <sup>†</sup>	
Band A	0g/km	£0.00	£0.00	£0.00
Band B	1 – 50g/km	£10.00	£25.00	£140.00
Band C	51 – 75g/km	£25.00	£105.00	£140.00
Band D	76 – 90g/km	£105.00	£125.00	£140.00
Band E	91 – 100g/km	£125.00	£145.00	£140.00
Band F	101 – 110g/km	£145.00	£165.00	£140.00
Band G	111 – 130g/km	£165.00	£205.00	£140.00
Band H	131 – 150g/km	£205.00	£515.00	£140.00
Band I	151 – 170g/km	£515.00	£830.00	£140.00
Band J	171 – 190g/km	£830.00	£1,240.00	£140.00
Band K	191 – 225g/km	£1,240.00	£1,760.00	£140.00
Band L	226 – 255g/km	£1,760.00	£2,070.00	£140.00
Band M	over 255g/km	£2,070.00	£2,070.00	£140.00

\* = Correct at time of issue. \*\* = Also applies to diesel vehicles that meet the Real Driving Emissions Step 2 (RDE2). † = Applies to vehicles that do not meet the Real Driving Emissions Step 2 (RDE2).

## TRUST VAUXHALL

### **CUSTOMER CARE COMMITMENT**

For added peace of mind, Vauxhall has an innovative Customer Care Commitment that offers the following:

- Three-year vehicle warranty consisting of a one-year/unlimited mileage manufacturer's warranty and a second and third year manufacturer's warranty with a 60,000 miles limitation
- Vauxhall Assistance for 12 months from first registration
- Six years' body panel anti-perforation warranty Please note: Warranty is only available on vehicles sourced from Vauxhall Motors Limited. Terms and conditions apply – please see your Vauxhall Retailer for details.

### VAUXHALL ASSISTANCE

Vauxhall Assistance is provided automatically with every new Vauxhall for 12 months from first registration and covers everything from accident assistance, roadside recovery and 'at home' service to flat tyres. With Vauxhall Assistance help is literally just a free\* phone call away, 24 hours a day, 365 days a year!

\* = Mobile phone users will be charged at their standard tariff.

### PROTECTING THE ENVIRONMENT

Vauxhall's commitment to the environment is demonstrated by our products' many environmental awards. For even more information on Vauxhall's efforts to achieve an environmentally sustainable future, and how to dispose of your end-of-life vehicle, see www.vauxhall.co.uk/recycling

### VAUXHALL SERVICE PLAN

- · Fixed monthly payments for the plan duration
- Easy to budget and interest-free
- Genuine parts fitted by Vauxhall-trained technicians

#### Plus on Gold plans:

- Valet and courtesy car
- Full AA cover
- Engine flush and fuel treatments
- Litre of oil for top ups between services
   Full details can be obtained from your local participating
   Vauxhall Retailer.

### VAUXHALL INSURANCE WITH ADDED REASSURANCE

Comprehensive cover – Summary of benefits\*\*

- Competitive premiums
- · Repairs by a Vauxhall-trained technician
- Genuine Vauxhall parts, guaranteed for three years when we repair your car within our Approved Repairer Network
- Free courtesy car as standard when using an Approved Repairer<sup>†</sup>
- 24 hour claims helpline
- Personal Accident benefit
- · Cover for audio equipment
- Windscreen cover

### Call for a quote on 0844 463 2670<sup>++</sup>

\*\* = The benefits listed above are for comprehensive cover only. For details of Third Party, Fire and Theft cover, please call our sales team † = Should your car need repairing following an accident we provide a courtesy car (subject to availability) for the duration of the repair. Only genuine Vauxhall parts are used. Terms and conditions apply. †† = Calls may be recorded. Vauxhall Insurance is underwritten by Ageas Insurance Limited.

### FOR MORE PRODUCT INFORMATION

For a brochure on any Vauxhall model (up to a maximum of three per caller) or location of your nearest Vauxhall Retailer please call 0345 600 1500. Alternatively, details can be found on our website at www.vauxhall.co.uk

### JOIN US ONLINE:



Privacy Policy - For full details please visit: vauxhall.co.uk/privacy

OnStar privacy details are available at vauxhall.co.uk/onstar

The invoice price, including delivery to Retailer, factory-fitted options, accessories fitted by the Retailer and number plates, is subject to VAT. Some feature descriptions in this guide may refer to, and some illustrations may show, optional equipment not included in the standard delivery. The information contained in this guide was accurate at the time of publication. We reserve the right to make changes in design and equipment. Please note that Vauxhall Retailers are not the agents of Vauxhall Motors Limited and are not authorised to bind Vauxhall Motors Limited by any specific or implied undertaking or representation. It is advisable to ensure that your motor insurance policy provides adequate cover for additional fitted options and accessories. The colours in this guide are only approximate actual colours. Illustrated optional equipment is available at extra charge. Availability, technical features and equipment provided on our vehicles can vary by model. For precise information on the equipment provided on our vehicles, please contact your local Vauxhall Retailer.

### VAUXHALL

vauxhall.co.uk ©2018 Vauxhall Motors Limited Published 20 November 2018 Vauxhall Motors Limited